STATISTICAL REPORT

OF

GRADES AWARDED

2014-15/II



JUNE-2015

Office of the Dean of Academic Affairs

Indian Institute of Technology Kanpur

LIST OF CONTENTS

CONTENTS

S.No.

Page No.

1.	Figure 1: Distribution of all grades awarded to UG and PG students across the institute.	1
2.	Figure 2: Distribution of all grades awarded to UG students	1
3.	Figure 3: Distribution of all Core courses grades awarded to UG students	2
4.	Figure 4: Distribution of all grades awarded to PG students	2
5.	Figure 5: Distribution of all grades awarded to UG students	3
6.	Figure 6: Distribution of all grades awarded to PG students	4
7.	Figure 7: AE department distribution of grades awarded to UG students	5
8.	Figure 8: BSBE department distribution of grades awarded to UG students	5
9.	Figure 9: CE department distribution of grades awarded to UG students	6
10.	Figure 10: CHE department distribution of grades awarded to UG students	6
11.	Figure 11: CHM department distribution of grades awarded to UG students	7
12.	Figure 12: CSE department distribution of grades awarded to UG students	7
13.	Figure 13: EE department distribution of grades awarded to UG students	8
14.	Figure 14: ES department distribution of grades awarded to UG students	8
15.	Figure 15: HSS department distribution of grades awarded to UG students	9
16.	Figure 16: IME department distribution of grades awarded to UG students	9
17.	Figure 17: Design department distribution of grades awarded to UG students	10
18.	Figure 18: ME department distribution of grades awarded to UG students	10
19.	Figure 19: MS department distribution of grades awarded to UG students	11
20.	Figure 20: MSE department distribution of grades awarded to UG students	11
21.	Figure 21: MTH department distribution of grades awarded to UG students	12
22.	Figure 22: NET department distribution of grades awarded to UG students	12
23.	Figure 23: PHY department distribution of grades awarded to UG students	13
24.	Figure 24: AE department distribution of grades awarded to PG students	14
25.	Figure 25: BSBE department distribution of grades awarded to PG students	14
26.	Figure 26: CE department distribution of grades awarded to PG students	15
27.	Figure 27: CHE department distribution of grades awarded to PG students	15
28.	Figure 28: CHM department distribution of grades awarded to PG students	16
29.	Figure 29: CSE department distribution of grades awarded to PG students	16
30.	Figure 30: EE department distribution of grades awarded to PG students	17
31.	Figure 31: ES department distribution of grades awarded to PG students	17
32.	Figure 32: HSS department distribution of grades awarded to PG students	18
33.	Figure 33: IME department distribution of grades awarded to PG students	18
34.	Figure 34: Design department distribution of grades awarded to PG students	19
35.	Figure 35: ME department distribution of grades awarded to PG students	19
36.	Figure 36: MS department distribution of grades awarded to PG students	20
37.	Figure 37: MSE department distribution of grades awarded to PG students	20
38.	Figure 38: MTH department distribution of grades awarded to PG students	21
39.	Figure 39: NET department distribution of grades awarded to PG students	21
40.	Figure 40: PHY department distribution of grades awarded to PG students	22
41.	Figure 41: PSE department distribution of grades awarded to PG students	22

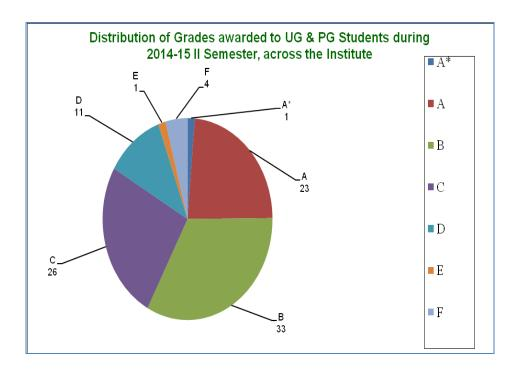


Figure 1
Distribution of all grades awarded to UG and PG students across the institute

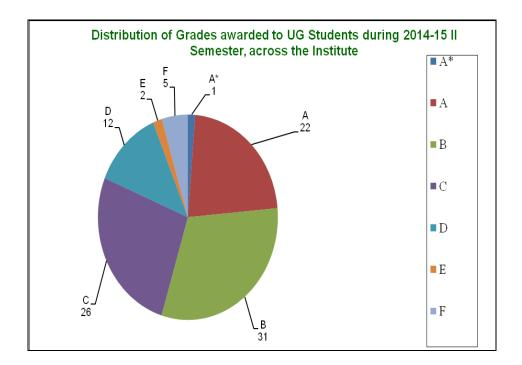


Figure 2 (UG students) include all students who have a 5-digit roll number (All B.Tech, Msc-2yr, BT part of BT-MT)

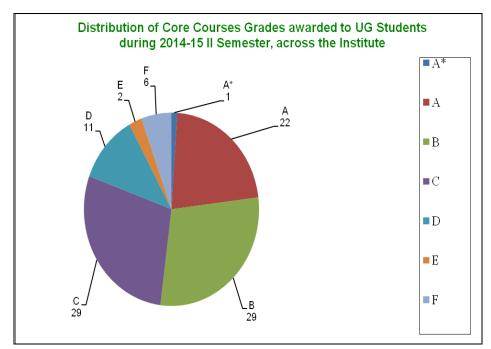


Figure 3: Data for Core course numbers:

ESO202A,BSE341/BSE222A,LIF101A,CHM101N/CHM101A,CHM102A,CSO201A,CSO202A,ESC 101A,ESC201A,ESO203A,ART105A,ECO101A,ENG122A,PHI141/PHI141A,PSY151A,SOC171/S OC171A,ESO202/ESO201A,TA101A/TA101N,TA202A,TA201A/TA201N,ESO209/MSO201A,MT H101A,MTH102A/MTH102N,PHY101A,PHY102A/PHY102N,PHY103A/PHY103N,PSO201A

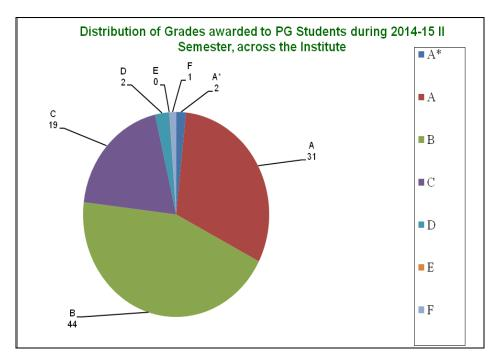


Figure 4: PG students include all students (All M.Tech, MT Part of BT-MT, PhD, MBA, M.Des)

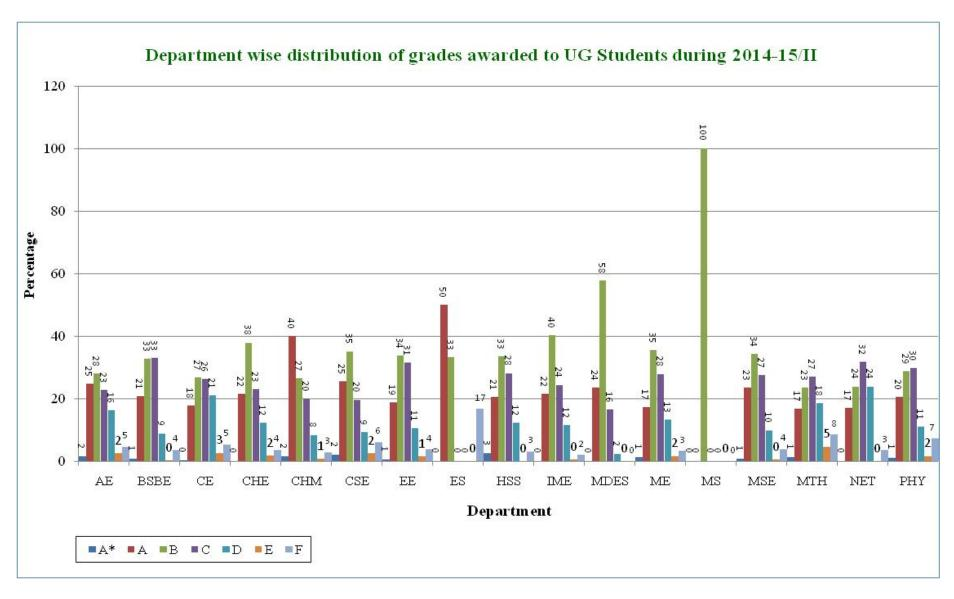


Figure 5 Distribution of all grades awarded to UG students

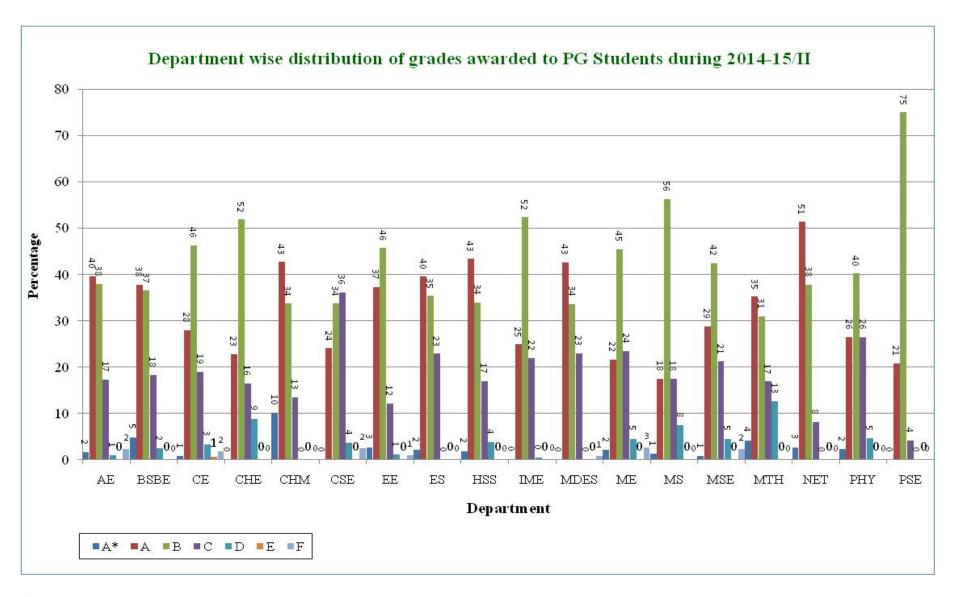


Figure 6: Distribution of all grades awarded to PG students

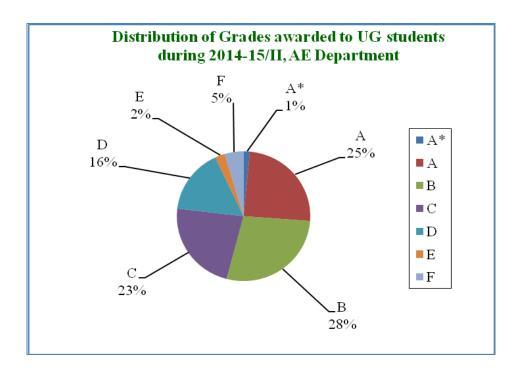


Figure 7
Data for course numbers:

AE211A,AE251A,AE322A/AE322,AE341A/AE341,AE351A,AE361A,AE411,AE421A, AE462A,AE472A/AE472,AE481A,AE604A,AE621A,AE625A,AE641A,,AE653A,AE660A,AE673A,AE675A,AE678A,AE681A,AE690A,AE698A/AE698,AE747A/AE747,A E753A,ESO202A

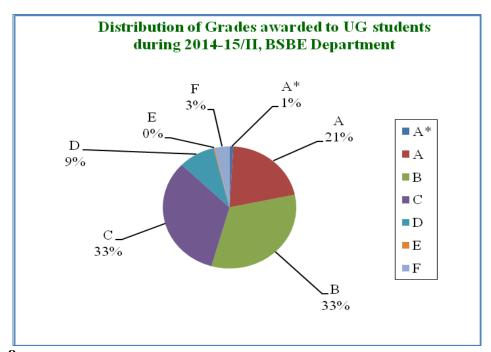


Figure 8
Data for course numbers:

BSE221A,BSE223A,BSE321A,BSE322A/BSE322,BSE341/BSE222A,BSE399A,BSE42 1A,BSE498,BSE499A/BSE499,BSE614,BSE615A/BSE615,BSE616A/BSE616,BSE633, BSE652A,BSE653B/BSE653A,BSE654A,LIF101A

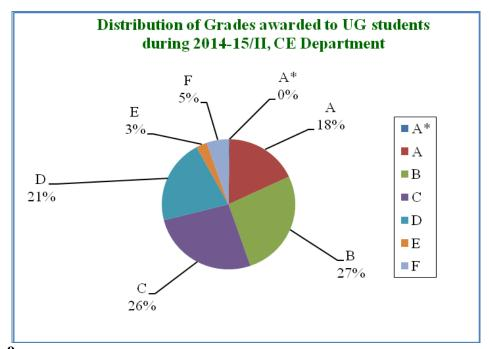


Figure 9
Data for course numbers:

CE242A,CE262A,CE272A/CE222,CE332A,CE352A,CE372A/CE322,CE382A/CE382, CE412A,CE442/CE422A,CE462A,CE491A/CE491,CE492A/CE492,CE493A,CE613A, CE622A,CE625A,CE628A,CE629A,CE630A,CE632A,CE635A/CE635,CE661A,CE672 A,CE674A,CE676A,CE682A,CE690A,EEM609A,EEM613A,EEM614A,EEM615A

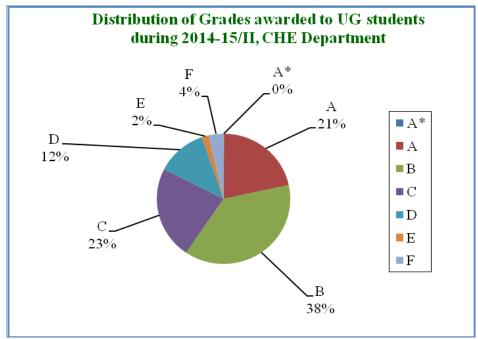


Figure 10
Data for course numbers:

CHE211A,CHE221A/CHE221,CHE261A,CHE331A/CHE331,CHE362A,CHE381A/CH E381,CHE391A,CHE398A,CHE453A/CHE453,CHE463A/CHE463,CHE495,CHE611A,CHE613A,CHE621A,CHE622A,CHE642A,CHE652A,CHE659A/CHE659,CHE662A,CHE679A,CHE684A

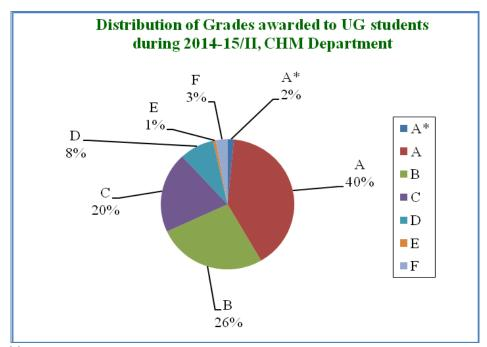


Figure 11 Data for course numbers:

CHM101N/CHM101A,CHM102A,CHM202A,CHM222A,CHM341/CHM242A,CHM34 2A,CHM344A,CHM392A,CHM402A,CHM422/CHM322A,CHM443A,CHM481A/CH M481,CHM612A/CHM612,CHM626A/CHM626,CHM627,CHM631A/CHM631,CHM6 45A/CHM645,CHM662A,CHM695/CHM695A,CHM699A/CHM699,CHM700,CSO201 A,CSO202A

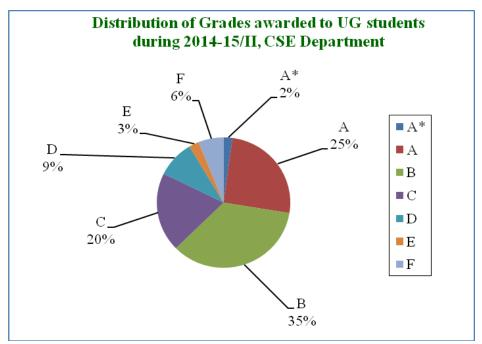


Figure 12 Data for course numbers:

CS202A,CS203B,CS220A,CS251A/CS251,CS315A/CS615,CS335A/CS335,CS365A,CS395A,C S396A,CS422A/CS422,CS498,CS499A,CS618/CS618A,CS625A,CS634/CS634A,CS635/CS635 A,CS640/CS640A,CS647A,CS648/CS648A,CS656/CS656A,CS679/CS679A,CS680/CS680A,C S746A,CS747,CS771/CS771A,ESC101A

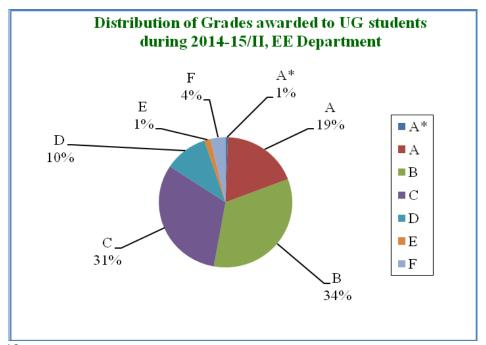


Figure 13
Data for course numbers:

EE210/EE210A,EE250A,EE301A,EE311/EE311A,EE321A,EE340A,EE360A,EE381/E E381A,EE392A,EE491,EE492,EE602A,EE608A,EE609/EE609A,EE611A,EE619A,EE6 22A,EE623/EE623A,EE626/EE626A,EE627/EE627A,EE629/EE629A,EE635A,EE643/EE643A,EE648A,EE649A,EE661A,EE662A,EE665/EE665A,EE666A,EE668A,EE671/EE671A,EE681A,EE698B,EE698D/EE698E,EE698I,ESC201A,ESO203A

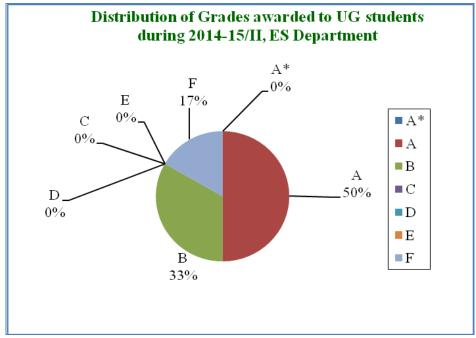


Figure 14Data for course number: ES647A

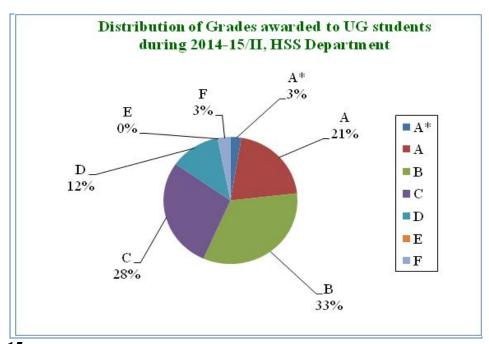


Figure 15
Data for course numbers:

ART105A,ART401/ART401A,ART406/ART406A,ART411/ART411A,ECO101A,ECO221A,ECO261A, ECO312/ECO342A,ECO332/ECO311A,ECO399A,ECO413A,ECO499A,ECO501/ECO501A,ECO502/E CO502A,ECO506/ECO506A,ECO541/ECO541A,ECO543/ECO543A,ECO599,ECO735A,ECO753/ECO753A,ECO757/ECO757A,ENG122A,ENG433/ENG433A,ENG436/ENG436A,ENG438/ENG438A,ENG439A,ENG750A,PHI141/PHI141A,PHI448/PHI448A,PHI450/PHI450A,PHI455/PHI455A,PHI751/PHI751A,PHI774A,PSY151A,PSY451/PSY451A,PSY454/PSY454A,PSY458/PSY458A,SOC171/SOC171A,SOC473/SOC473A,SOC479/SOC479A,SOC481/SOC481A

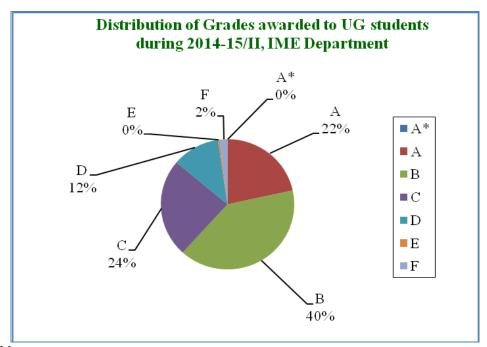


Figure 16
Data for course numbers:

IME611/IME611A,IME625/IME625A,IME642A,IME672/IME672A,MBA607/MBA607A,MBA616A,MBA617A,MBA628/MBA628A,MBA634A,MBA635A,MBA640/MBA640A,MBA647/MBA647A,MBA649/MBA649A,MBA653/MBA653A,MBA661/MBA661A,MBA665/MBA665A,MBA666A,MBA681A,MBA684/MBA684A

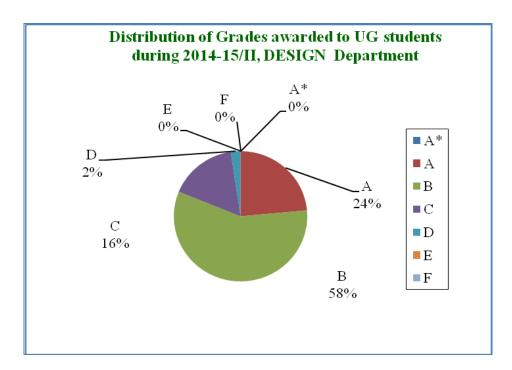


Figure 17
Data for course numbers:
DES606/DES606A,DES621A,DES623/DES623A,DES630A,DES633A,DES698A

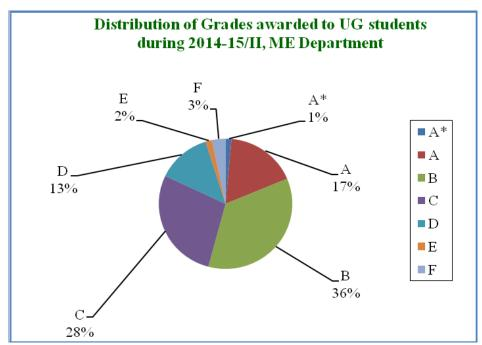


Figure 18
Data for course numbers:

ESO202/ESO201A,ME222A,ME231A,ME341/ME341A,ME351/ME351A,ME353,ME354A,ME452A,ME 461/ME461A,ME471N,ME613A,ME622A,ME623A,ME626A,ME627A,ME630A,ME634A,ME639A,ME 642A,ME649A,ME663A,ME664/ME664A,ME665A,ME682/ME682A,ME689A,ME698A,ME727/ME72 A,ME728A,ME751A,ME752A,ME762A,ME770A,ME774/ME774A,ME778A,TA101A/TA101N,TA202 A

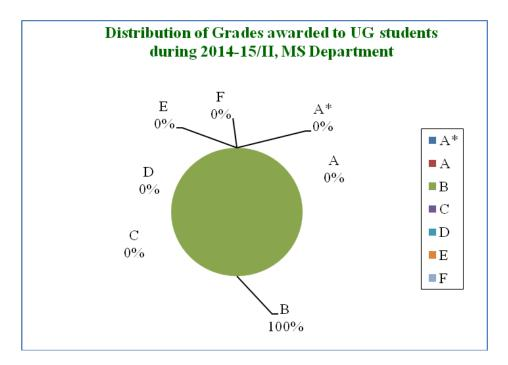


Figure 19 Data for course number: MS602

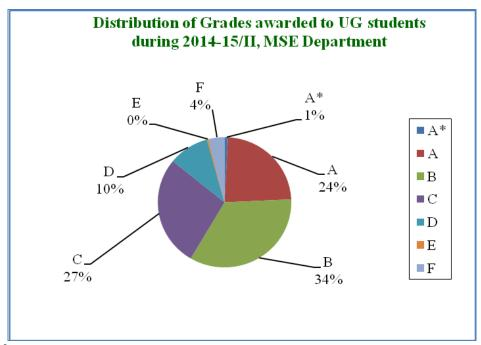


Figure 20 Data for course numbers:

MSE202A,MSE203A,MSE204A,MSE304A,MSE305A,MSE312A,MSE314A,MSE315/MSE315A,MSE398A,MSE421/MSE421A,MSE422/MSE422A,MSE449A,MSE467A,MSE498,MSE604A,MSE621A,MSE624A,MSE631A,MSE638/MSE638A,MSE648A,MSE676/MSE676A,MSE683A,MSE689/MSE689A,TA201A/TA201N

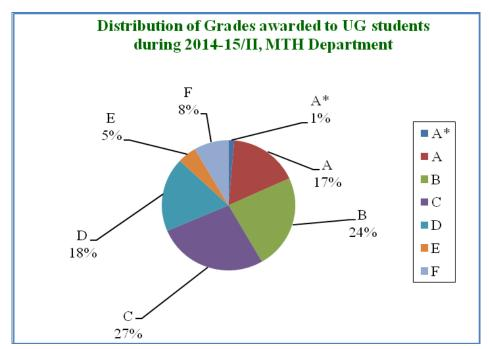


Figure 21
Data for course numbers:

 $ESO209/MSO201A,MTH101A,MTH102A/MTH102N,MTH205/MTH205A,MTH215/MTH215A,MTH302/MTH302A,MTH30\\4/MTH304A,MTH306,MTH308/MTH308A,MTH309A,MTH311,MTH392A,MTH393A,MTH394A,MTH404/MTH404A,MTH\\416/MTH416A,MTH418/MTH418A,MTH421/MTH421A,MTH424/MTH424A,MTH426/MTH426A,MTH511/MTH511A,MTH\\513A,MTH514/MTH514A,MTH516/MTH516A,MTH524/MTH524A,MTH552/MTH552A,MTH598,MTH599,MTH622/MTH6\\22A,MTH624/MTH624A,MTH628/MTH628A,MTH632,MTH638,MTH641/MTH641A,MTH653/MTH653A,MTH656/MTH65\\6A,MTH657/MTH657A,MTH664/MTH664A,MTH673/MTH673A,MTH676,MTH679/MTH679A,MTH693/MTH693A,MTH72\\1/MTH721A,MTH729/MTH729A,MTH759$

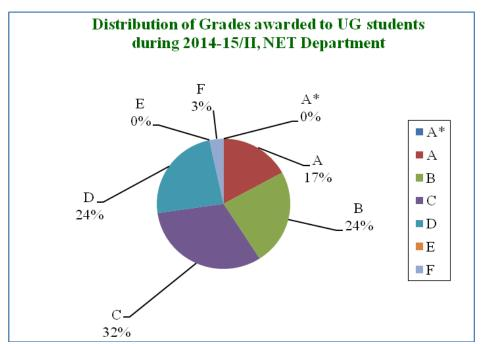


Figure 22
Data for course numbers:
NT614/NT614A,NT651/NT651A,NT652A

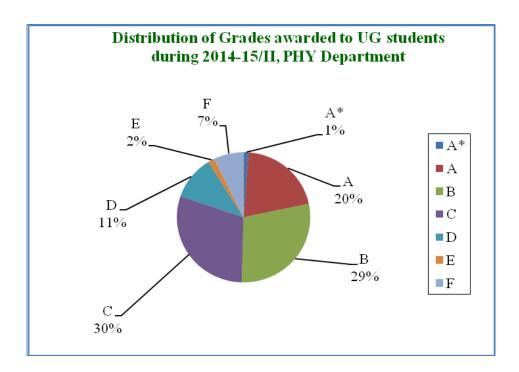


Figure 23
Data for course numbers:

PHY101A,PHY102A/PHY102N,PHY103A/PHY103N,PHY210A,PHY226B,PHY307/PHY307A,PHY412/PHY412A,PHY422/PHY422A,PHY432/PHY432A,PHY461A,PHY462/PHY462A,PHY473/PHY473A,PHY500A,PHY502,PHY524/PHY524A,PHY553/PHY553A,PHY557A,PHY558A,PHY566,PHY568,PHY590,PHY602A,PHY616/PHY616A,PHY618/PHY618A,PHY621/PHY621A,PHY644/PHY644A,PHY660/PHY660A,PHY680/PHY680A,PHY690N/PHY690O,PHY692/PHY692A,PHY693/PHY693A,PHY695/PHY695A,PSO201A

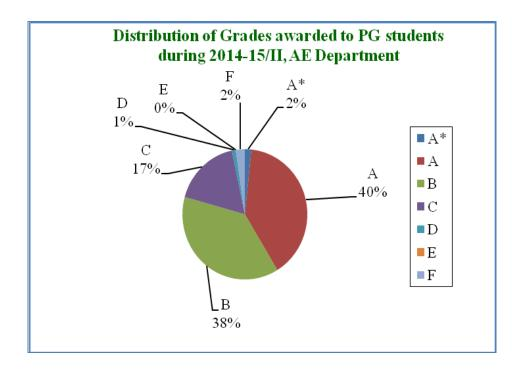


Figure 24
Data for course numbers:
AE322A,AE411,AE462,AE472A,AE481A,AE604A,AE612A,AE621A/AE621,AE625A/AE625,AE641A,AE648A/AE648,AE653A/AE653,AE660A/AE660,AE673A/AE673,AE675A/AE675,AE678A,AE681A,AE687A/AE687,AE690A/AE690,AE698A/AE698,AE708A,AE747A/AE747,AE753A/AE753

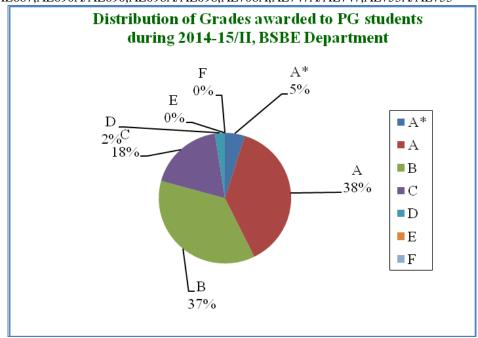


Figure 25
Data for course numbers
BSE612A,BSE615A,BSE616A/BSE616,BSE633A,BSE652A/BSE653A,BSE654A,BSE671,BSE6
82

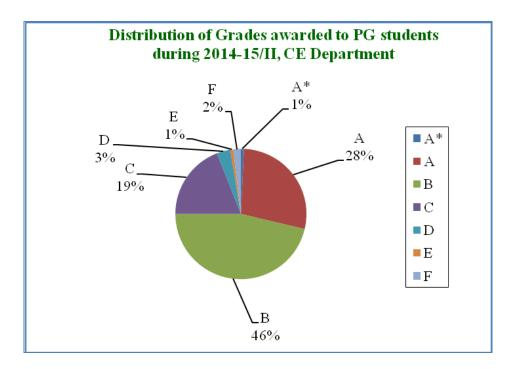


Figure 26
Data for course numbers:
CE412A,CE462A,CE491A,CE492A,CE612A,CE613A,CE622A,CE625A/CE625,CE628A/CE628,CE629
A,CE630A/CE630,CE632A,CE635A,CE661A,CE672A/CE672,CE673N/CE673A,CE674A,CE676A,CE68
2A,CE690A,EEM604A/EEM604,EEM608B,EEM609A,EEM613A,EEM614A/EEM614,EEM615A

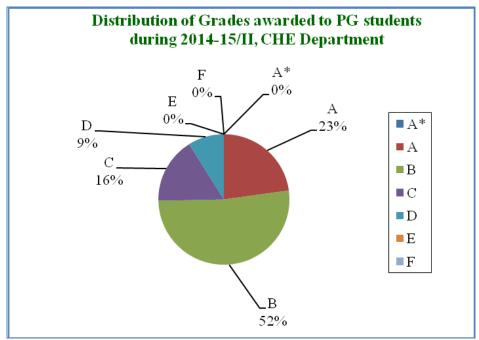


Figure 27
Data for course numbers:
CHE602A,CHE611A/CHE613A,CHE621A/CHE621,CHE622A/CHE622,CHE642A,CHE652A,CHE659A,CHE662A,CHE676A,CHE679A

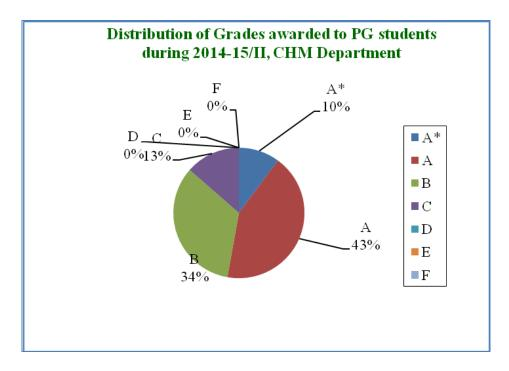


Figure 28
Data is for course numbers:
CHM609A,CHM612A,CHM626A/CHM626,CHM627A,CHM631A,CHM645A,CHM649A,CHM662A,CHM695A,CHM699A

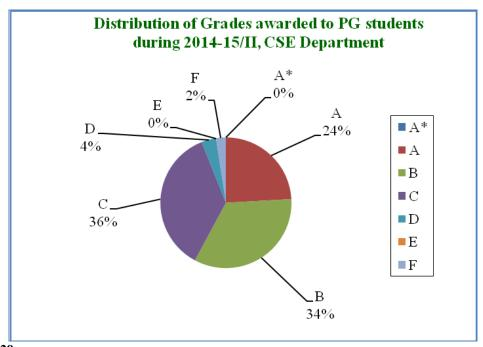


Figure 29
Data for course numbers:
CS335A,CS365A,CS422A,CS618A/CS618,CS625A/CS625,CS634A/CS635A/CS635A,CS640A,CS647A/CS
647,CS648A/CS648,CS656A/CS656,CS679A/CS679,CS680A,CS697,CS746A/CS746,CS747A/CS747,CS771A/C
S771,CS797A

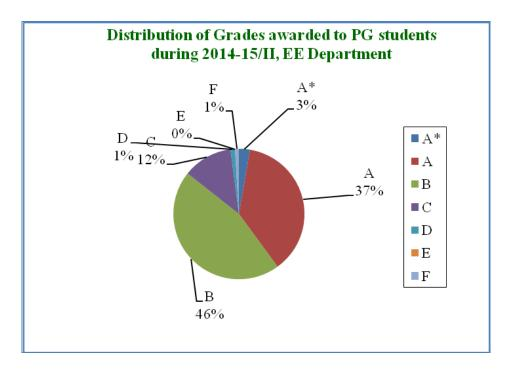


Figure 30Data for course numbers:
EE600A,EE608A,EE609A/EE609,EE611A,EE617A,EE619A/EE619,EE622A/EE622,EE623A/EE623,EE626A,EE6
27A/EE627,EE629A/EE629,EE631A,EE635A,EE640A,EE642A,EE643A/EE643,EE648A,EE649A,EE661A,EE662
A,EE665A/EE665,EE666A,EE668A,EE671A/EE671,EE681A/EE681,EE698B,EE698C,EE698E/EE698D,EE698I

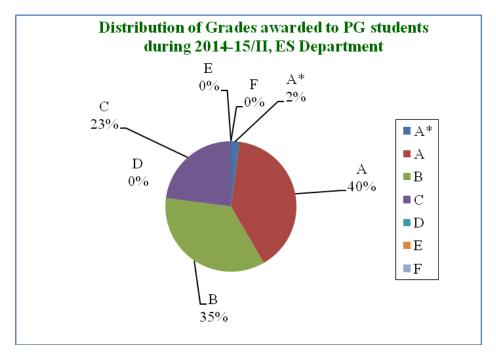


Figure 31Data for course numbers: ES647A,ES648A,ES649A,ES653A/ES653

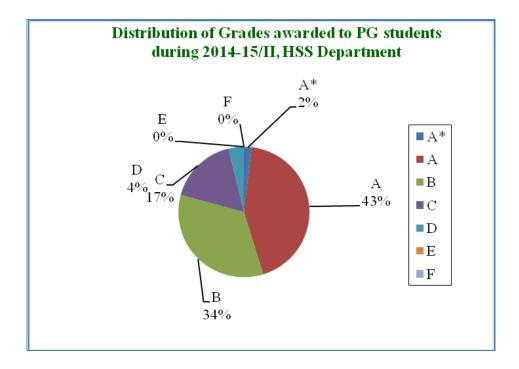


Figure 32
Data for course numbers:
ECO342A,ECO757A,ART401A,ECO735A,ECO753A,ECO756A,ENG438,ENG716A,ENG733A,ENG750
A,PHI751A,PHI752A,PHI755A,PHI774A,PSY776A,PSY787A,PSY794A,PSY798A,SOC479,SOC721A,S
OC745A,SOC750A,SOC752A

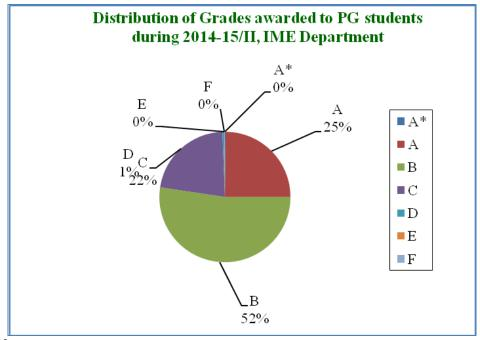


Figure 33
Data for course numbers:

IME611A/IME611,IME637A,IME642A,IME672A/IME672,IME700A/IME700,IME797A/IME797,MBA6 07A,MBA616A,MBA617A/MBA617,MBA621A,MBA628A,MBA633A,MBA634A/MBA634,MBA635A/MBA635,MBA640A/MBA640,MBA647A/MBA647,MBA649A/MBA649,MBA652A/MBA652,MBA653A/MBA663,MBA663A/MBA665A/MBA665A/MBA666A/MBA666,MBA 677A/MBA677,MBA681A/MBA681,MBA684A/MBA684,MBA699B

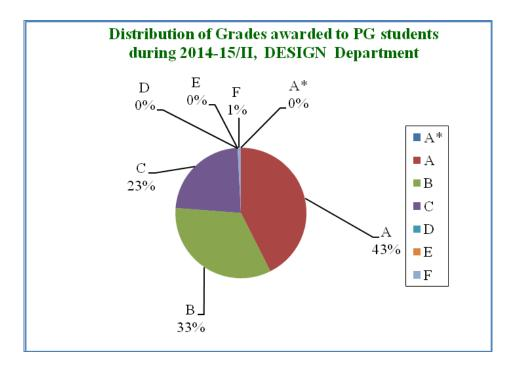


Figure 34
Data for course numbers:
DES606A,DES621A,DES623A/DES623,DES630A,DES633A,DES682A,DES698A

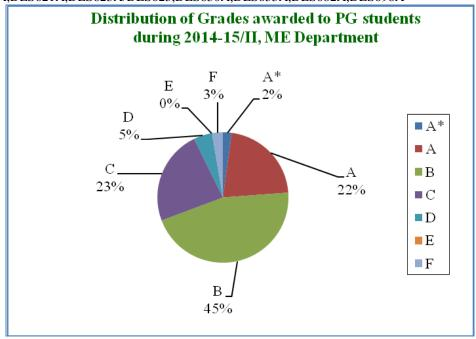


Figure 35
Data for course numbers:

ME461,ME613A/ME613,ME622A/ME622,ME623A,ME626A,ME627A,ME630A/ME630,ME634A/ME634,ME639A,ME642A/ME642,ME649A/ME649,ME663A/ME663,ME664A/ME664,ME665A,ME682A/ME682,ME689A/ME689,ME698A,ME727A,ME728A/ME728,ME751A,ME752A,ME762A,ME770A/ME770,ME774A/ME774,ME778A/ME778

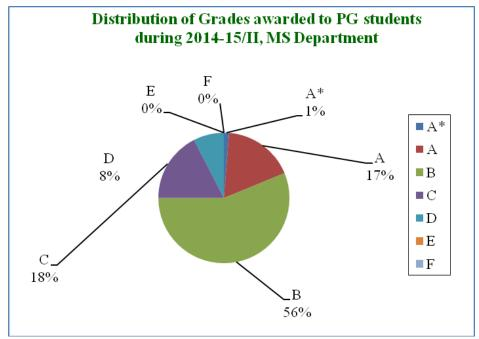


Figure 36Data for course numbers: MS602A/MS602,MS603A,MS604A

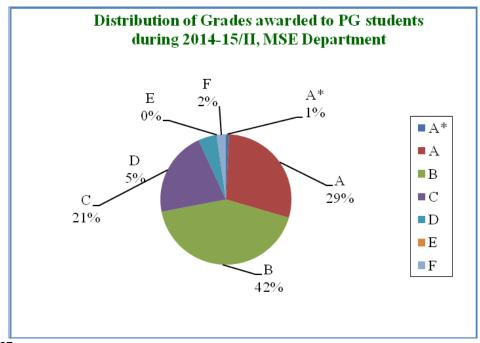


Figure 37Data for course numbers:
MSE421A,MSE604A/MSE604,MSE616A/MSE616,MSE617A/MSE617,MSE621A/MSE621,MSE624A,MSE631
A/MSE631,MSE638A/MSE638,MSE648A/MSE648,MSE676A/MSE676,MSE683A,MSE689A/MSE689

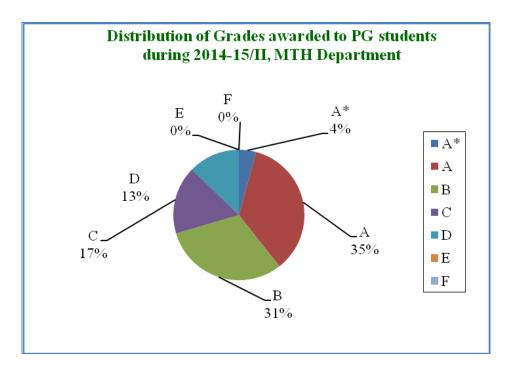


Figure 38Data for course numbers:
MTH624A,MTH628A/MTH632A/MTH632A,MTH638A/MTH638,MTH641A,MTH652A,MTH653A,MTH673A,MTH676A,MTH679A,MTH693A,MTH751A,MTH752A,MTH759A

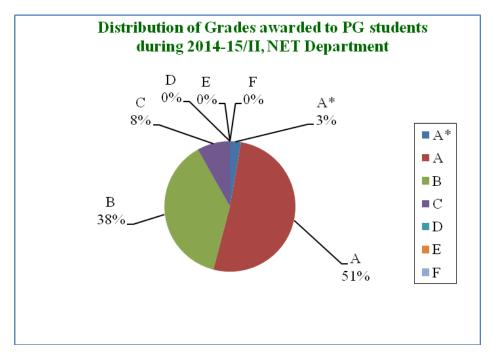


Figure 39
Data for course numbers:
NT614A/NT614,NT631A,NT651A,NT652A/NT652,NT661A

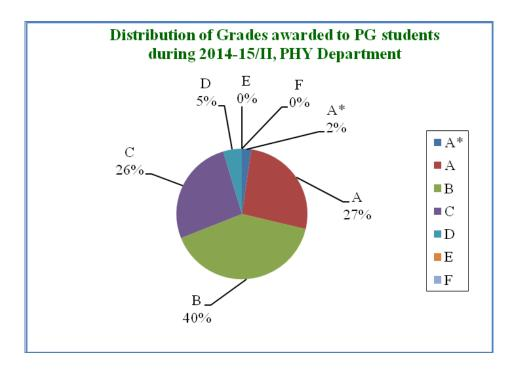


Figure 40Data for course numbers:
PHY602A/PHY602,PHY618,PHY621A/PHY621,PHY644A/PHY644,PHY660A,PHY663A/PHY663,PHY680A,PHY690O,PHY692A,PHY693A,PHY695A/PHY695,PHY699A

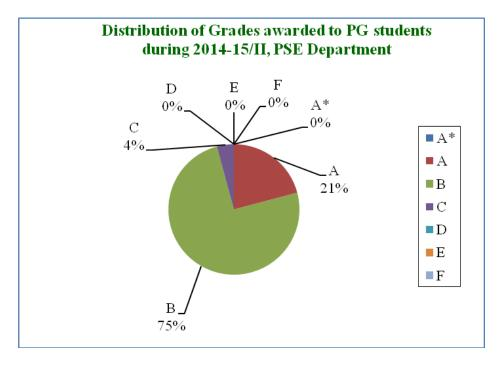


Figure 41Data for course numbers: PSE604A, PSE605A

Annexure – $\bf 1$ Average grade awarded to students across the Institute in 2014-15/II

% of Students with different grades Category of Students							Average Grade (out of	
	A*	A	В	С	D	Е	F	10.0)
All UG students (including core courses)	1	22	31	26	12	2	5	7.0
UG students, in Core courses only	1	22	29	29	11	2	6	6.8
All PG Students	2	31	44	19	2	0	1	8.1

Annexure – 2

Cumulative Performance Index (CPI) Statistics of All Registered Students in 2014-15/II

Program	Total No.	9.5-10.0	9.0-9.5	8.0-9.0	7.0-8.0	6.0-7.0	5.0-6.0
PG	2412	256	445	1047	1013	248	32
UG	3906	192	263	819	858	822	612
CORE COURSES (UG)	951	49	63	175	187	174	146

