## STATISTICAL REPORT

 $O\mathcal{F}$ 

GRADES AWARDED

2017-18/I



## FEBRUARY-2018

Office of the Dean of Academic Affairs

Indian Institute of Technology Kanpur

## LIST OF CONTENTS

S.No.	CONTENTS						
1	Figure 1: Distribution of all grades awarded to UG and PG students	1					
	Across the institute.						
2	Figure 2: Distribution of all grades awarded to UG students	1					
3	Figure 3: Distribution of all Core courses grades awarded to UG students	2					
4	Figure 4: Distribution of all grades awarded to PG students	2					
5	Figure 5: Distribution of all grades awarded to UG students	3					
6	Figure 6: Distribution of all grades awarded to PG students	4					
7	Figure 7: AE department distribution of grades awarded to UG students	5					
8	Figure 8: BSBE department distribution of grades awarded to UG students	5					
9	Figure 9: CE department distribution of grades awarded to UG students	6					
10	Figure 10: CHE department distribution of grades awarded to UG students	6					
11	Figure 11: CHM department distribution of grades awarded to UG students	7					
12	Figure 12: CSE department distribution of grades awarded to UG students	7					
13	Figure 13: ECO department distribution of grades awarded to UG students	8					
14	Figure 14: EE department distribution of grades awarded to UG students	8					
15	Figure 15: ES department distribution of grades awarded to UG students	9					
16	Figure 16: HSS department distribution of grades awarded to UG students	9					
17	Figure 17: IME department distribution of grades awarded to UG students	10					
18	Figure 18: Design department distribution of grades awarded to UG students	10					
19	Figure 19: ME department distribution of grades awarded to UG students	11					
20	Figure 20: MSE department distribution of grades awarded to UG students	11					
21	Figure 21: MTH department distribution of grades awarded to UG students	12					
22	Figure 22: PHY department distribution of grades awarded to UG students	12					
23	Figure 23: PSE department distribution of grades awarded to UG students	13					
24	Figure 24: AE department distribution of grades awarded to PG students	14					
25	Figure 25: BSBE department distribution of grades awarded to PG students	14					
26	Figure 26: CE department distribution of grades awarded to PG students	15					
27	Figure 27: CGS department distribution of grades awarded to PG students	15					
28	Figure 28: CHE department distribution of grades awarded to PG students	16					
29	Figure 29: CHM department distribution of grades awarded to PG students	16					
30	Figure 30: CSE department distribution of grades awarded to PG students	17					
31	Figure 31: ECO department distribution of grades awarded to PG students	17					
32	Figure 32: EE department distribution of grades awarded to PG students	18					
33	Figure 33: ES department distribution of grades awarded to PG students	18					
34	Figure 34: HSS department distribution of grades awarded to PG students	19					
35	Figure 35: IME department distribution of grades awarded to PG students	19					
36	Figure 36: Design department distribution of grades awarded to PG students	20					
37	Figure 37: ME department distribution of grades awarded to PG students	20					
38	Figure 38: MSE department distribution of grades awarded to PG students	21					
39	Figure 39: MSP department distribution of grades awarded to PG students	21					
40	Figure 40: MTH department distribution of grades awarded to PG students	22					
41	Figure 41: PHY department distribution of grades awarded to PG students	22					
42	Figure 42: PSE department distribution of grades awarded to PG students	23					

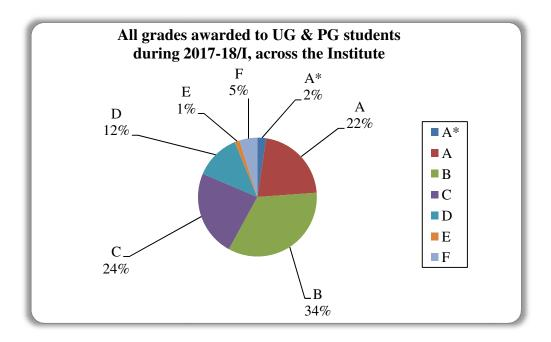
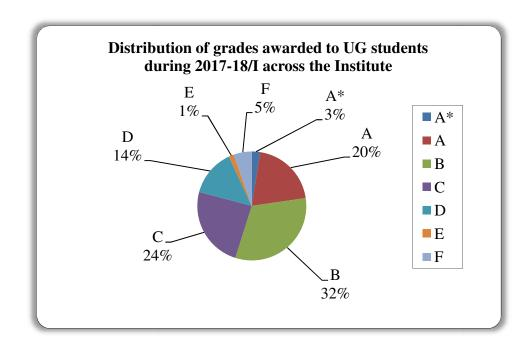
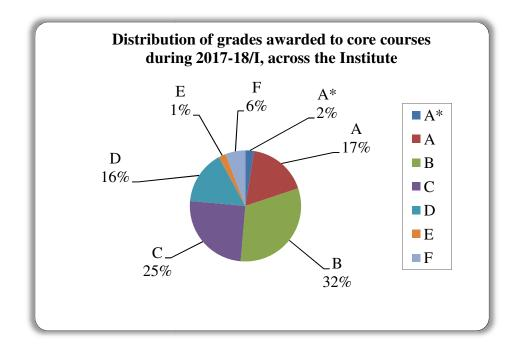


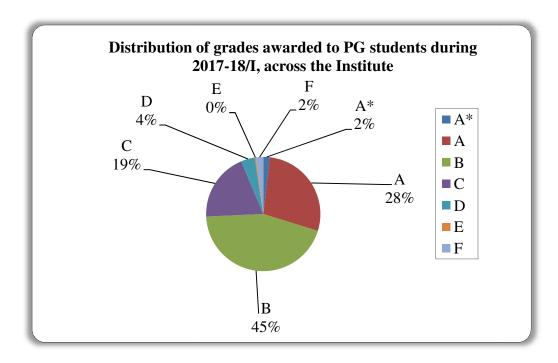
Figure 1
Distribution of all grades awarded to UG and PG students across the institute



**Figure 2** (UG students) include all students who have a 5 or 6-digit roll number (All B.Tech, Msc-2yr, BT part of BT-MT)



**Figure3: Data for Core course numbers:** ART105A, ART106A, CHM101A, CHM102A, ENG112C, ENG122A, ENG123A, ESC101A, ESC201A, ESO201A, ESO202A, ESO203A, ESO204A, ESO205A, ESO206A, ESO207A, ESO208A, ESO209A, ESO213A, LIF101A, MSO202A, MSO203B, MTH101A, MTH102A, PE101A, PHI141A PHI142A, PHY101A, PHY102A, PHY103A, PSY151A, PSY152A, SOC171A, SOC171B, TA101A, TA201A, TA202A



**Figure 4:** PG students include all students (All M.Tech, MT Part of BT-MT, PhD, MBA, M.Des, VLFM)

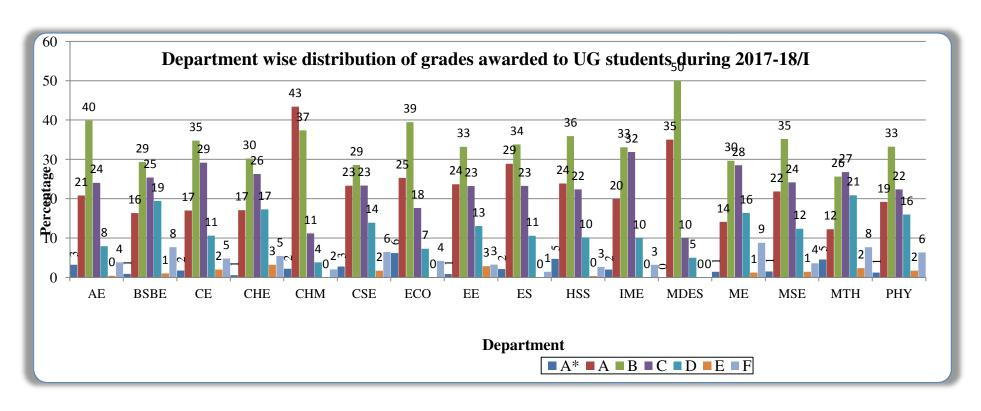


Figure 5: Distribution of all grades awarded to UG students

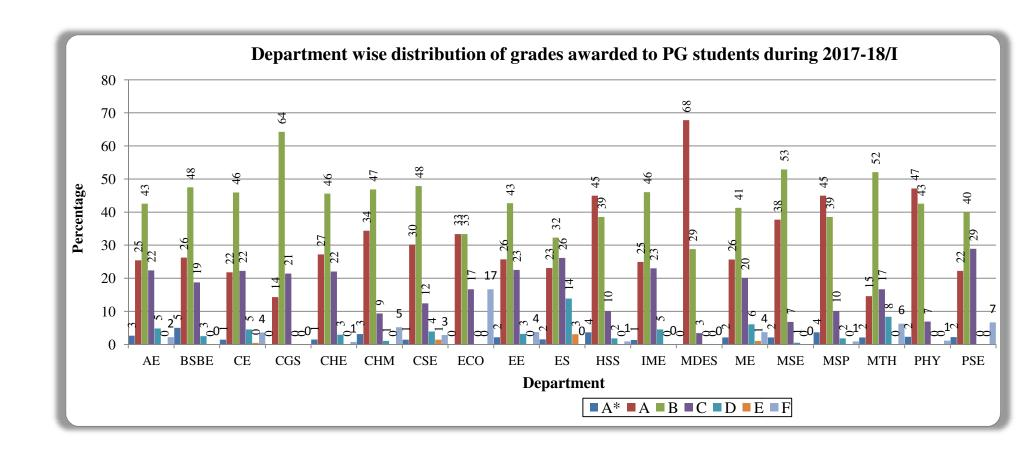
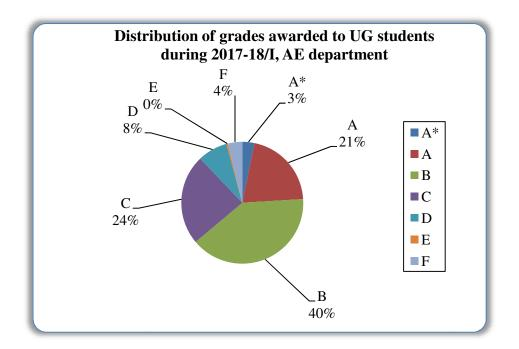
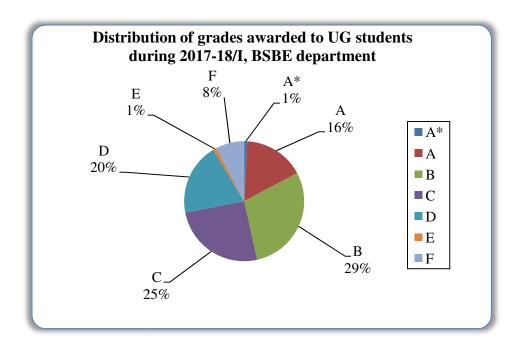


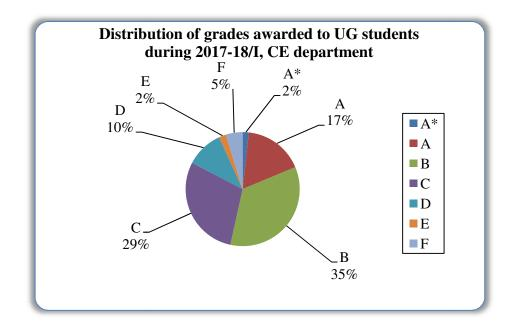
Figure 6: Distribution of all grades awarded to PG students



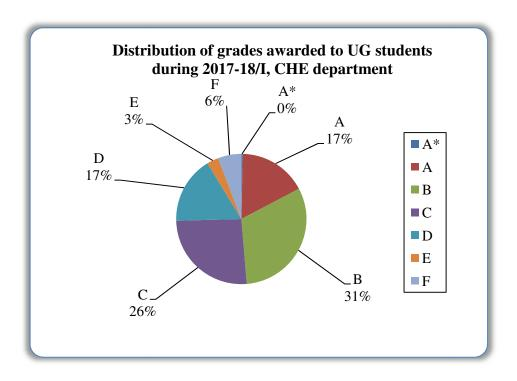
**Figure 7**Data for course numbers: AE201A, AE311A, AE321A, AE331A, AE441A, AE451A, AE461A, AE471A, AE601A, AE603A, AE606A, AE610A, AE614A, AE618A, AE663A, AE664A, AE673A, AE686A, AE704A, TA101A



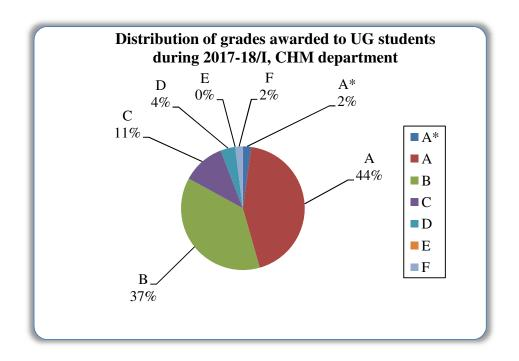
**Figure 8**Data for course numbers: BSE211A, BSE311A, BSE312A, BSE398A, BSE399A, BSE411A, BSE412A, BSE492A, BSE498A, BSE613A, BSE655A, BSE656A, ESO206A, LIF101A



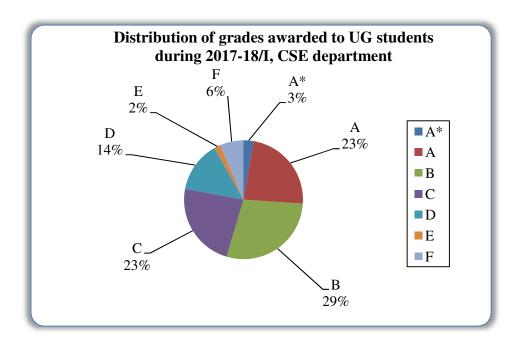
**Figure 9**Data for course numbers: CE213A, CE241A, CE311A, CE331A, CE351A, CE361A, CE371A, CE441B, CE451A, CE471A, CE481A, CE491A, CE492A, CE604A, CE606A, CE614A, CE620A, CE621A, CE631A, CE640A, CE641A, CE651A, CE664A, CE666A, CE671A, CE678A, CE681A, CE682A, CE723A, ESO202A, ESO208A



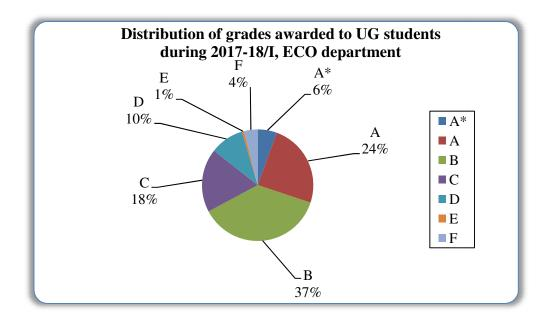
**Figure 10**Data for course numbers: CHE251A, CHE312A, CHE313A, CHE352A, CHE362A, CHE453A, CHE492A, CHE494A, CHE497A, CHE613A, CHE614A, CHE616A, CHE622A, CHE625A, CHE641A, CHE661A, ESO201A



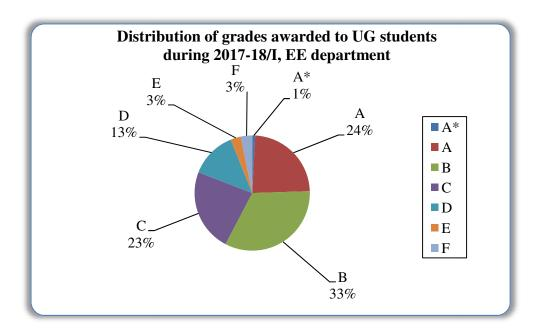
**Figure 11**Data for course numbers: CHM101A, CHM102A, CHM203A, CHM303A, CHM305A, CHM321A, CHM345A, CHM391A, CHM401A, CHM421A, CHM423A, CHM441A, CHM491A, CHM503A, CHM521A, CHM611A, CHM616A, CHM621A, CHM631A, CHM637A, CHM645A, CHM648A, CHM664A, CHM668A, CHM676A



**Figure 12**Data for course numbers: CS201A, CS202A, CS203B, CS252A, CS330A, CS340A, CS345A, CS350A, CS395A, CS425A, CS498A, CS499, CS632A, CS640A, CS652A, CS673A, CS682A, CS686A, CS698F, CS698O, CS698W, CS698Y, CS698Z, CS738A, CS771A, CS772A, ESC101A, ESO207A



**Figure 13**Data for course numbers: ECO201A, ECO504A, ECO523A, ECO741A, ECO760A, ECO101A, ECO221A, ECO301A, ECO321A, ECO341A, ECO411A, ECO412A, ECO498A, ECO542A



**Figure 14**Data for course numbers: EE200A, EE320A, EE330A, EE370A, EE380A, EE391A, EE392A, EE480A, EE491A, EE602A, EE604A, EE610A, EE614A, EE616A, EE618A, EE621A, EE634A, EE641A, EE642A, EE650A, EE653A, EE654A, EE659A, EE660A, EE663A, EE667A, EE670A, EE673A, EE683A, EE684A, EE685A, ESC201A, ESO203A

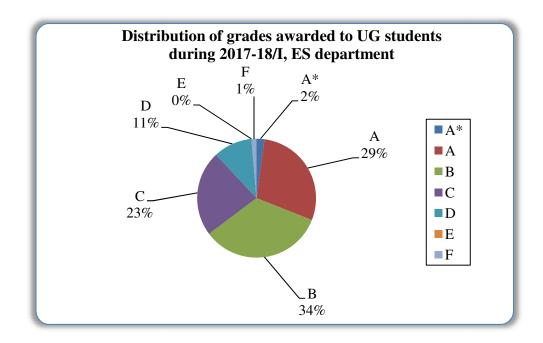
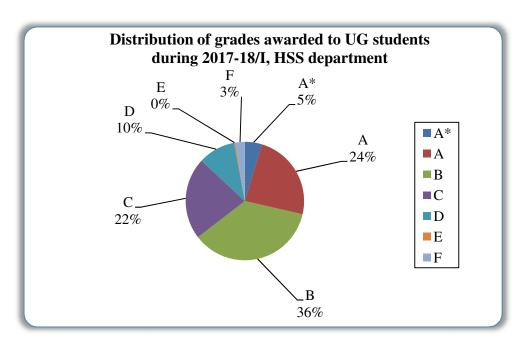
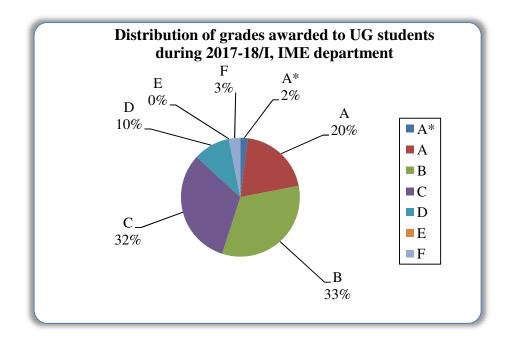


Figure 15
Data for course numbers: ES311A, ES312A, ES651A, ES652A, ESO213A



**Figure 16**Data for course numbers: ART105A, ART106A, ART411A, ART707A, ENG112C, ENG122A, ENG123A, ENG423A, ENG450A, ENG719A, ENG742A, PHI141A, PHI142A, PHI446A, PHI447A, PSY151A, PSY152A, PSY451A, PSY468A, PSY789A, SOC171A, SOC171B, SOC482A, SOC486A



**Figure 17**Data for course numbers: IME603A, IME636A, IME639A, IME692A, MBA601A, MBA606A, MBA611A, MBA623A, MBA634A, MBA645A, MBA651A, MBA664A, MBA671A, MBA683A

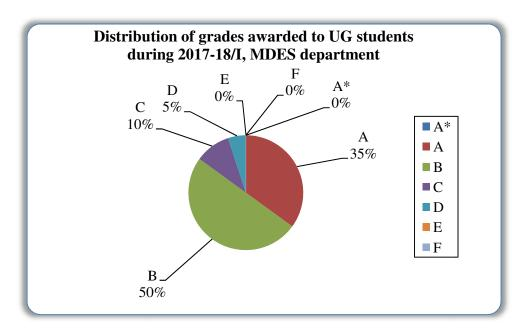
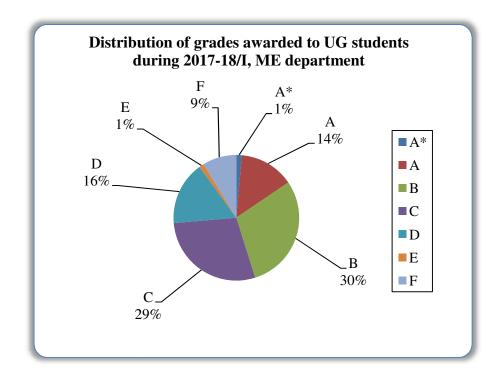
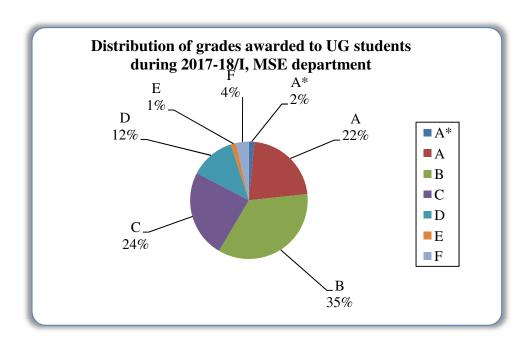


Figure 18
Data for course numbers: DES602A, DES604A, DES698A



**Figure 19**Data for course numbers: ESO204A, ESO209A, ME251A, ME301A, ME321A, ME352A, ME359A, ME361A, ME401A, ME451A, ME601A, ME621A, ME623A, ME625A, ME630A, ME631A, ME641A, ME647A, ME660A, ME662A, ME668A, ME670A, ME685A, ME689A, ME690A, ME756A, ME762A, ME851A, TA202A



**Figure 20**Data for course numbers: ESO205A, MSE201A, MSE301A, MSE302A, MSE303A, MSE311A, MSE313A, MSE349A, MSE398A, MSE449A, MSE497A, MSE601A, MSE613A, MSE628A, MSE634A, MSE642A, MSE658A, MSE659A, MSE670A, MSE671A, MSE672A, MSE693A, MSE694A, TA201A

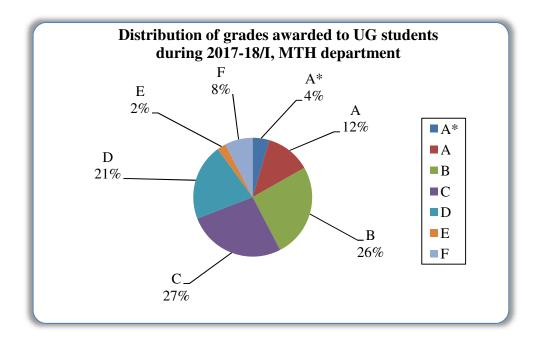
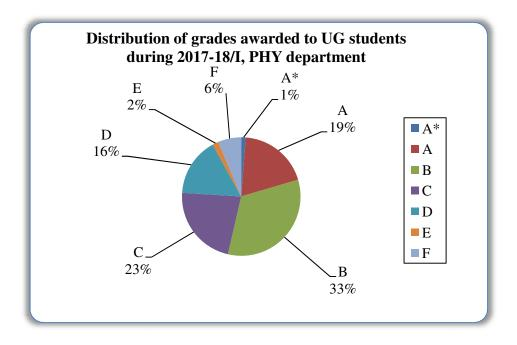
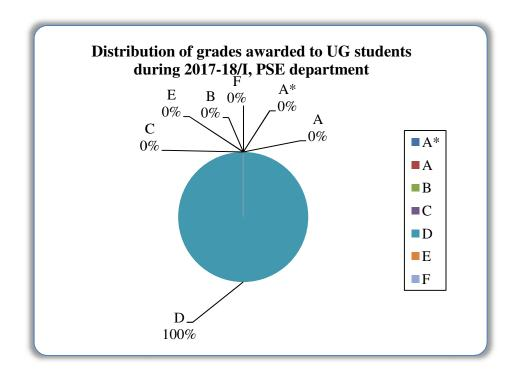


Figure 21

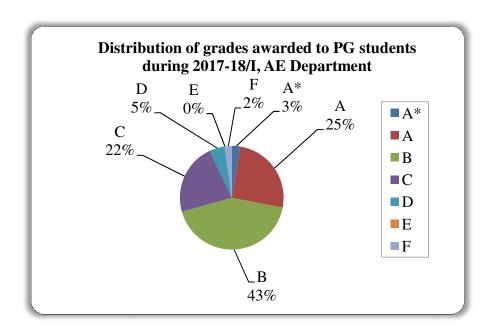
Data for course numbers: MSO202A, MSO203B, MTH101A, MTH102A, MTH201A, MTH202A, MTH215A, MTH301A, MTH302A, MTH305A, MTH392A, MTH393A, MTH401A, MTH403A, MTH405A, MTH409A, MTH412A, MTH415A, MTH417A, MTH425A, MTH428A, MTH431A, MTH432A, MTH433A, MTH434A, MTH515A, MTH517A, MTH523A, MTH598A, MTH612A, MTH613A, MTH641A, MTH649A, MTH657A, MTH658A, MTH663A, MTH665A, MTH666A, MTH712A



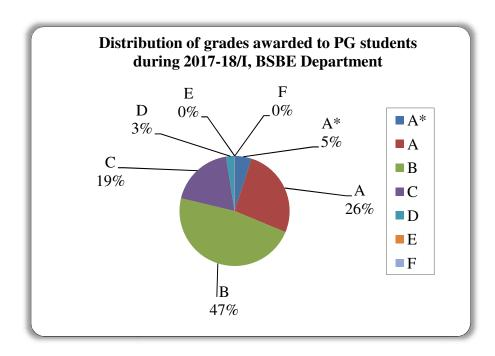
**Figure 22**Data for course numbers: PHY101A, PHY102A, PHY103A, PHY224A, PHY301A, PHY303A, PHY305A, PHY315A, PHY401A, PHY407A, PHY421A, PHY431A, PHY441A, PHY461A, PHY462A, PHY501A, PHY502A, PHY543A, PHY552A, PHY555A, PHY556A, PHY563A, PHY565A, PHY598A, PHY632A, PHY681A, PHY690G, PHY690T, PHY690X, PHY690Y



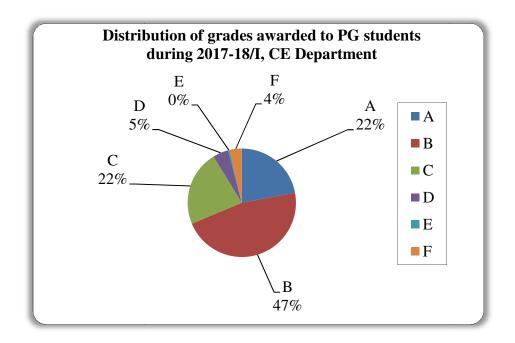
**Figure 23**Data for course numbers: PSE602A



**Figure 24**Data for course numbers: AE601A, AE602A, AE603A, AE605A, AE606A, AE610A, AE614A, AE618A, AE647A, AE663A, AE664A, AE670A, AE673A, AE682A, AE686A, AE688A, AE704A



**Figure 25**Data for course numbers: BSE611A, BSE613A, BSE631A, BSE651A, BSE655A, BSE656A, ESO206A



**Figure 26**Data for course numbers: CE441B, CE471A, CE481A, CE603A, CE604A, CE605A, CE606A, CE610A, CE611A, CE614A, CE620A, CE621A, CE631A, CE635A, CE638A, CE640A, CE641A, CE651A, CE6664A, CE665A, CE666A, CE671A, CE677A, CE678A, CE681A, CE682A, CE683A, CE723A

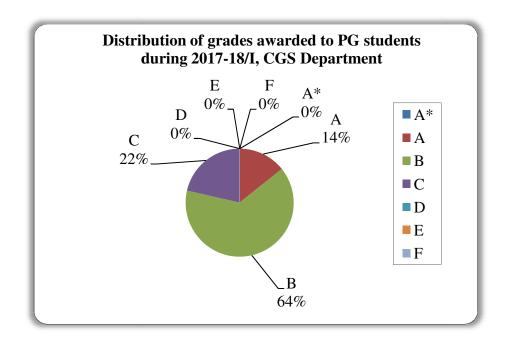


Figure 27
Data for course numbers: CGS600A, CGS601A, CGS700A

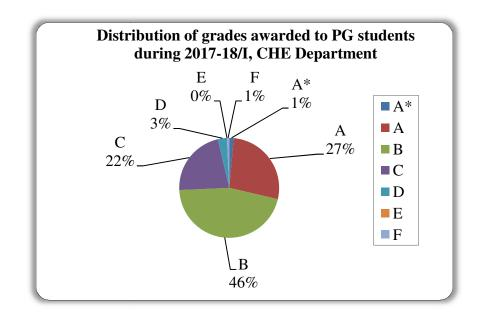
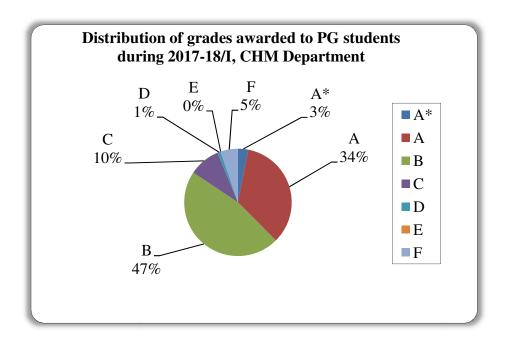
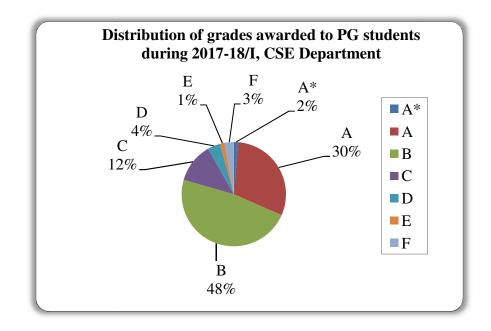


Figure 28
Data for course numbers: CHE611A, CHE613A, CHE614A, CHE616A, CHE622A, CHE625A, CHE631A, CHE641A, CHE661A, CHE675A



**Figure 29**Data is for course numbers: CHM503A, CHM600A, CHM609A, CHM611A, CHM616A, CHM621A, CHM629A, CHM631A, CHM637A, CHM645A, CHM648A, CHM649A, CHM666A, CHM666A, CHM676A



**Figure 30**Data for course numbers: CS601A, CS632A, CS640A, CS647A, CS652A, CS673A, CS682A, CS686A, CS698D, CS698F, CS698O, CS698W, CS698Y, CS698Z, CS771A, CS772A

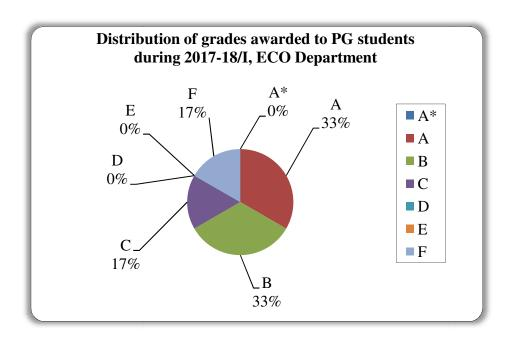
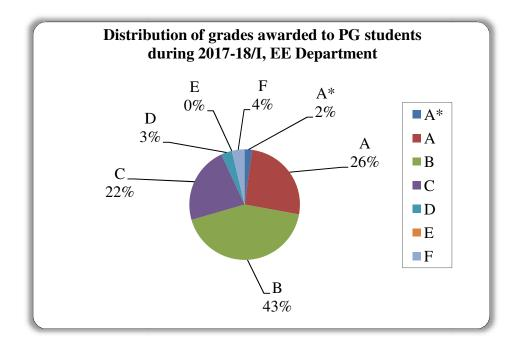


Figure 31
Data for course numbers: ECO341A, ECO542A



**Figure 32**Data for course numbers: EE200A, EE602A, EE604A, EE605A, EE607A, EE610A, EE614A, EE616A, EE617A, EE618A, EE621A, EE622A, EE630A, EE631A, EE634A, EE641A, EE642A, EE645A, EE647A, EE650A, EE653A, EE654A, EE659A, EE660A, EE663A, EE667A, EE670A, EE673A, EE683A, EE684A, EE685A, EE688A

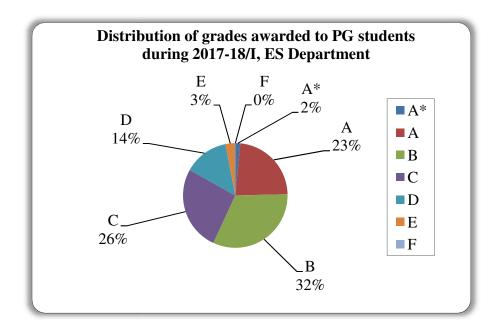
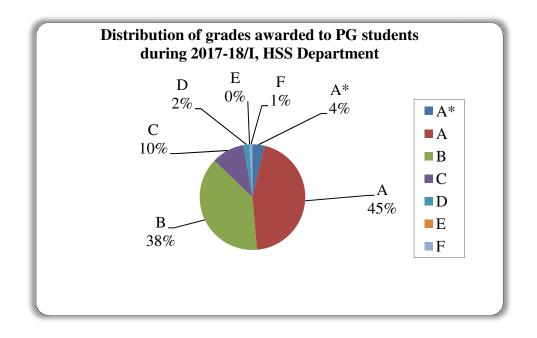
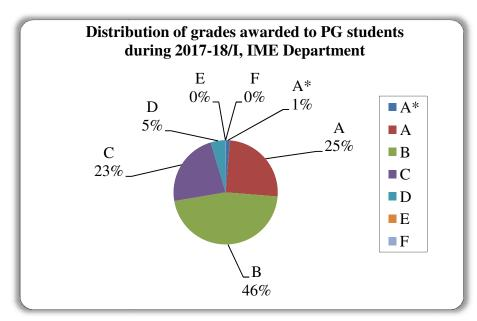


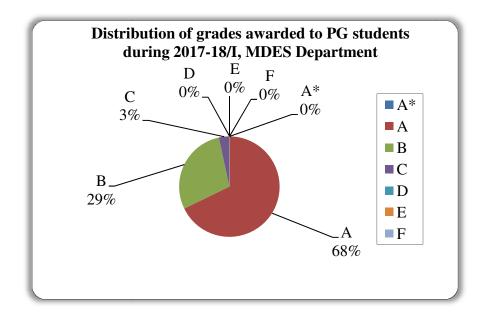
Figure 33
Data for course numbers: ES644A, ES651A, ES652A, ES654A, ES655A



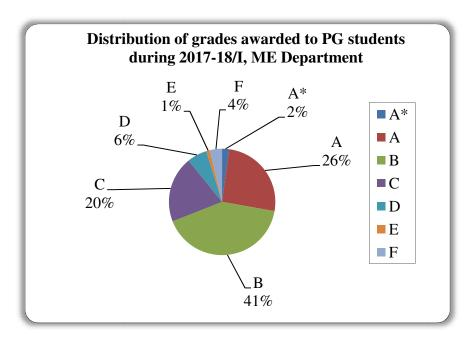
**Figure 34**Data for course numbers: ART411A, ART706A, ART707A, ART708A, ECO504A, ECO523A, ECO732A, ECO737A, ECO741A, ECO750A, ECO760A, ENG701A, ENG707A, ENG709A, ENG716A, ENG719A, ENG742A, ENG753A, PHI446A, PSY451A, PSY776A, PSY789A, SOC720A, SOC721A, SOC745A, SOC752A



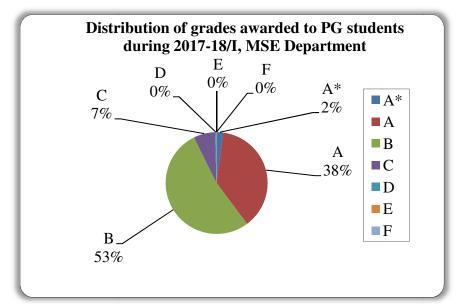
**Figure 35**Data for course numbers: IME602A, IME603A, IME605A, IME639A, IME641A, IME692A, MBA601A, MBA606A, MBA611A, MBA623A, MBA631A, MBA634A, MBA637A, MBA645A, MBA651A, MBA664A, MBA671A, MBA677A, MBA683A, MBA744A, MBA745A, MBA773A, MBA774A, VLM601, VLM602, VLM603, VLM604, VLM605, VLM606



**Figure 36**Data for course numbers: DES602A, DES604A, DES681A, DES698A



**Figure 37**Data for course numbers: ME601A, ME621A, ME623A, ME625A, ME630A, ME631A, ME634A, ME641A, ME647A, ME660A, ME661A, ME662A, ME668A, ME670A, ME681A, ME685A, ME689A, ME690A, ME698K, ME698Q, ME727A, ME756A, ME762A, ME770A, ME850A, ME851A



**Figure 38**Data for course numbers: MSE601A, MSE613A, MSE615A, MSE626A, MSE628A, MSE634A, MSE642A MSE653A, MSE658A, MSE659A, MSE670A, MSE671A, MSE672A, MSE693A, MSE694A

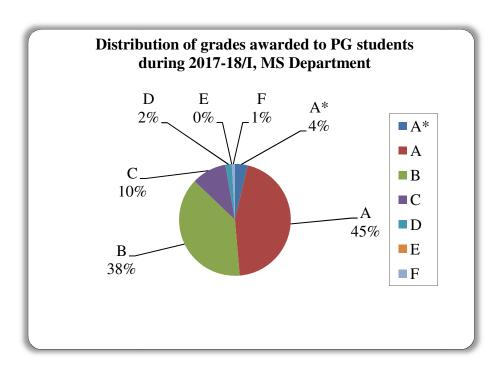
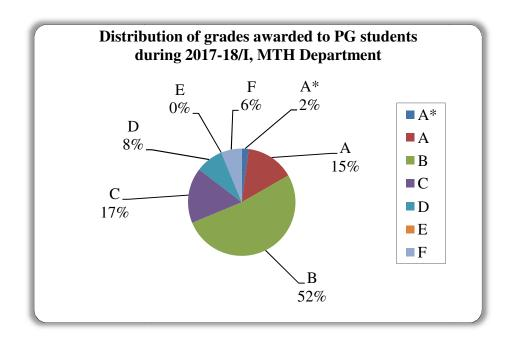
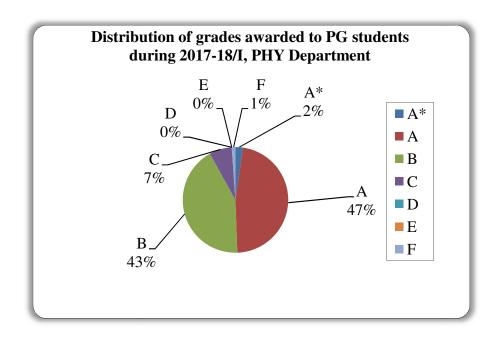


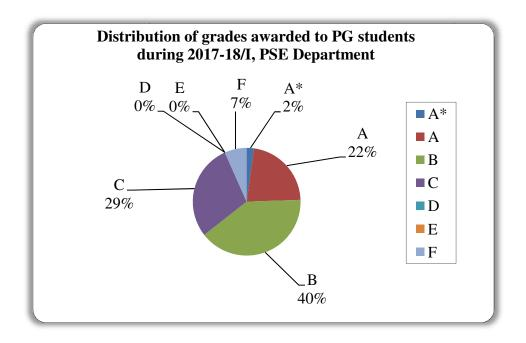
Figure 39
Data for course numbers: MS604A, MS605A



**Figure 40**Data for course numbers: MTH412A, MTH428A, MTH517A, MTH523A, MTH612A, MTH613A, MTH641A, MTH649A, MTH657A, MTH658A, MTH663A, MTH666A, MTH712A, MTH719A, MTH753A, MTH754A, MTH755A



**Figure 41**Data for course numbers: IDC600A, PHY224A, PHY303A, PHY305A, PHY407A, PHY543A, PHY563A, PHY565A, PHY599A, PHY601A, PHY605A, PHY632A, PHY681A, PHY690G, PHY690T, PHY690X, PHY690Y, PHY698A, PHY781A



**Figure 42**Data for course numbers: PSE604A, PSE605A

Annexure – 1

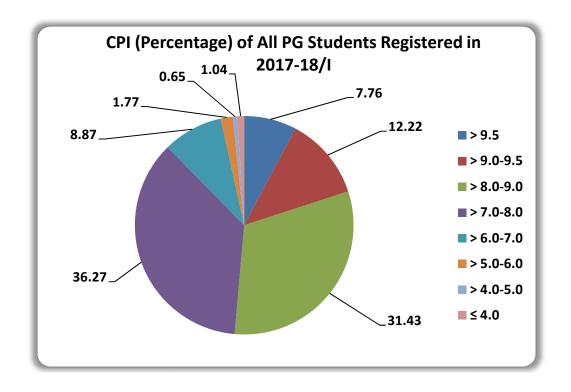
Average grade awarded to students across the Institute in 2017-18/I

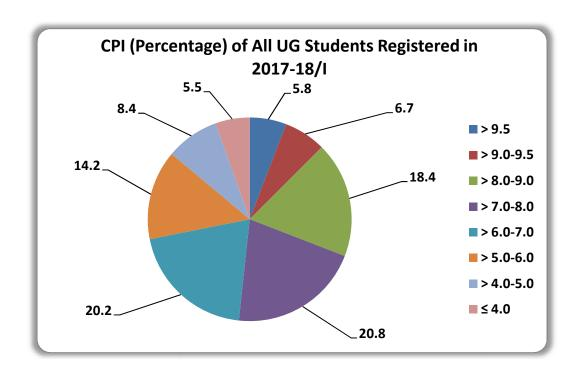
Category of Students    % of Students with different grades							Average Grade (out of		
	A*	A	В	С	D	Е	F	10.0)	
All UG students (including core courses)	2	20	32	24	14	2	5	6.9	
UG students, in Core courses only	2	17	32	25	16	2	6	6.7	
All PG Students	2	28	44	19	4	0	2	7.9	

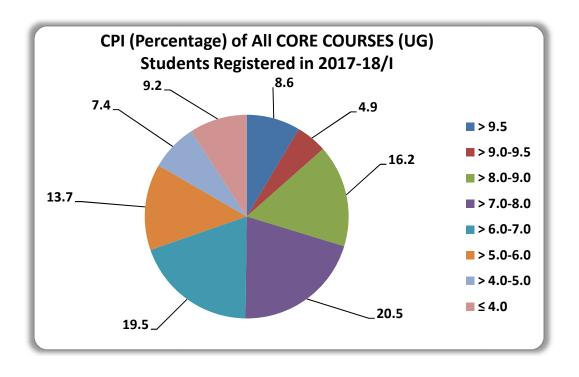
Annexure – 2

Cumulative Performance Index (CPI) Statistics of All Registered Students in 2017-18/I

Program	Total No.	> 9.5	> 9.0-9.5	> 8.0-9.0	> 7.0-8.0	> 6.0-7.0	> 5.0-6.0	> 4.0-5.0	≤ 4.0
DC.	2603	202	318	818	944	231	46	17	27
PG		(7.8%)	(12.2%)	(31.4%)	(36.3%)	(8.9%)	(1.8%)	(0.7%)	(1.0%)
IIC.	3920	229	261	720	817	790	558	331	214
UG		(5.8%)	(6.7%)	(18.4%)	(20.8%)	(14.2%)	(14.0%)	(8.4%)	(5.5%)
CODE COURSES (UC)	980	84	48	159	201	191	134	73	90
CORE COURSES (UG)		(8.6%)	(4.9%)	(16.2%)	(20.5%)	(13.7%)	(14.4%)	(7.4%)	(9.2%)







\*