STATISTICAL REPORT

OF

GRADES AWARDED

2013-14/I



FEBRUARY-2014

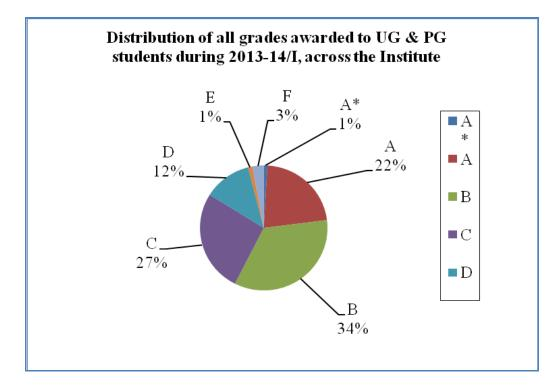
Office of the Dean of Academic Affairs

Indian Institute of Technology Kanpur

LIST OF CONTENTS

S.No.	CONTENTS	Page No.

1.	Figure 1: Distribution of all grades awarded to UG and PG students across the institute.	1
2.	Figure 2: Distribution of all grades awarded to UG students	1
3.	Figure 3: Distribution of all Core courses grades awarded to UG students	2
4.	Figure 4: Distribution of all grades awarded to PG students	2
5.	Figure 5: Distribution of all grades awarded to UG students	3
6.	Figure 6: Distribution of all grades awarded to PG students	4
7.	Figure 7: AE department distribution of grades awarded to UG students	5
8.	Figure 8: BSBE department distribution of grades awarded to UG students	5
9.	Figure 9: CE department distribution of grades awarded to UG students	6
10.	Figure 10: CHE department distribution of grades awarded to UG students	6
11.	Figure 11: CHM department distribution of grades awarded to UG students	7
12.	Figure 12: CSE department distribution of grades awarded to UG students	7
13.	Figure 13: EE department distribution of grades awarded to UG students	8
14.	Figure 14: HSS department distribution of grades awarded to UG students	8
15.	Figure 15: IME department distribution of grades awarded to UG students	9
16.	Figure 16: Design department distribution of grades awarded to UG students	9
17.	Figure 17: ME department distribution of grades awarded to UG students	10
18.	Figure 18: MSE department distribution of grades awarded to UG students	10
19.	Figure 19: MTH department distribution of grades awarded to UG students	11
20.	Figure 20: PHY department distribution of grades awarded to UG students	11
21.	Figure 21: AE department distribution of grades awarded to PG students	12
22.	Figure 22: BSBE department distribution of grades awarded to PG students	12
23.	Figure 23: CE department distribution of grades awarded to PG students	13
24.	Figure 24: CHE department distribution of grades awarded to PG students	13
25.	Figure 25: CHM department distribution of grades awarded to PG students	14
26.	Figure 26: CSE department distribution of grades awarded to PG students	14
27.	Figure 27: EE department distribution of grades awarded to PG students	15
28.	Figure 28: HSS department distribution of grades awarded to PG students	15
29 .	Figure 29: IME department distribution of grades awarded to PG students	16
30.	Figure 30: Design department distribution of grades awarded to PG students	16
31.	Figure 31: ME department distribution of grades awarded to PG students	17
32.	Figure 32: MSE department distribution of grades awarded to PG students	17
33.	Figure 33: MSP department distribution of grades awarded to PG students	18
34.	Figure 34: MTH department distribution of grades awarded to PG students	18
35.	Figure 35: PHY department distribution of grades awarded to PG students	19



Distribution of all grades awarded to UG and PG students across the institute

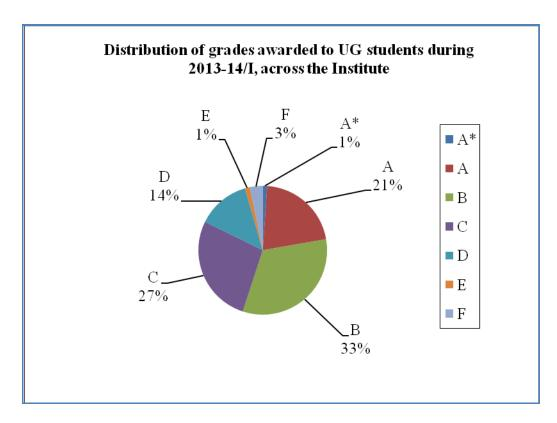


Figure 2

(UG students) include all students who have a 5-digit roll number (All B.Tech, Msc-2yr, BT part of BT-MT)

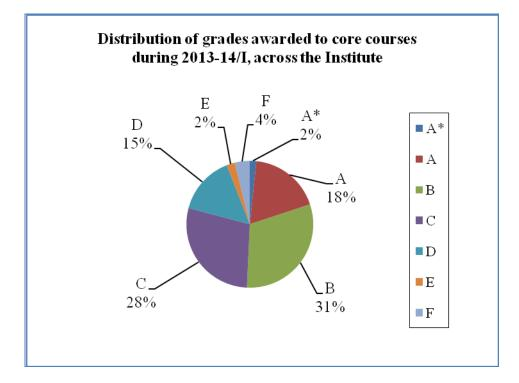


Figure 3:

Data for Core course numbers: ART105 / ART105A, ART106A, CHM101A / CHM101N, CHM102A, ECO101A, ENG112C, ENG122A, ESC101A / ESC101N, ESC201A, ESO201A / ESO202, ESO202A / ESO204, ESO203A / ESO210, ESO204A / ESO212, ESO205A / ESO214, ESO206A / ESO219, ESO207A / ESO211, ESO208A / ESO218, ESO209A, LIF101A, MSO202 / MSO202A, MSO203 / MSO203B, MTH101A / MTH101N, MTH102A, PHI141 / PHI141A, PHI141B, PHY101A / PHY101N, PHY102A / PHY102N, PHY103A /PHY103N, PSY151A, PSY152A, SOC171 / SOC171B, SOC171A, TA101A / TA101N, TA201A / TA201N, TA202A

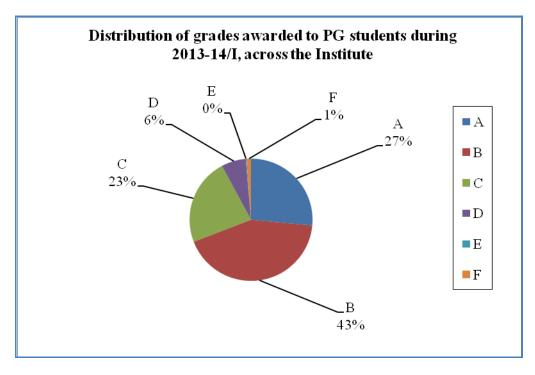


Figure 4:

PG students include all students (All M.Tech, MT Part of BT-MT, PhD, MBA, M.Des)

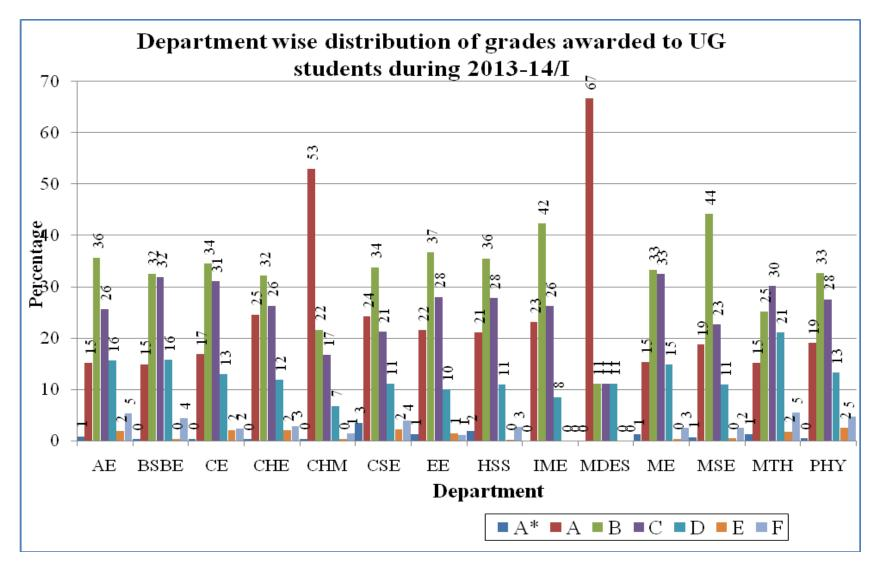


Figure 5 Distribution of all grades awarded to UG students

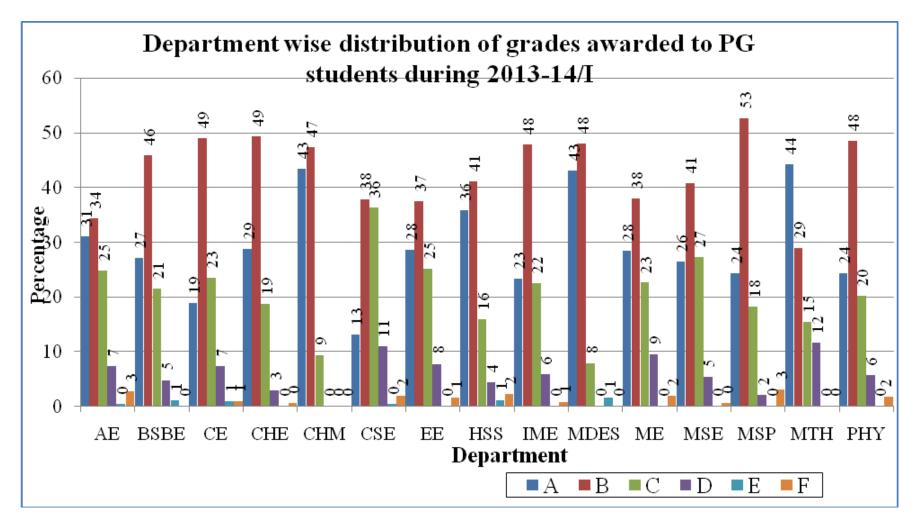
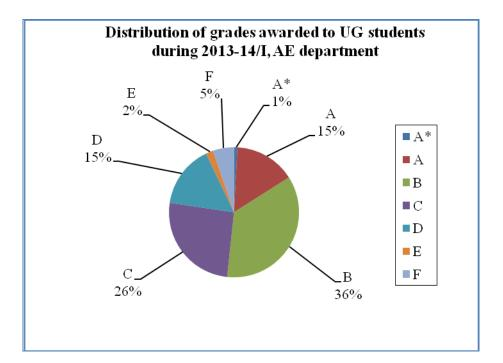


Figure 6: Distribution of all grades awarded to PG students



Data for course numbers: AE201A, AE232 / AE331A, AE311 / AE311A, AE321A, AE341, AE411, AE461, AE603, AE605, AE618 / AE618A, AE647A, AE672, AE673, AE684 / AE684A, AE686 / AE686A, AE753 / AE753A, ESO204A / ESO212

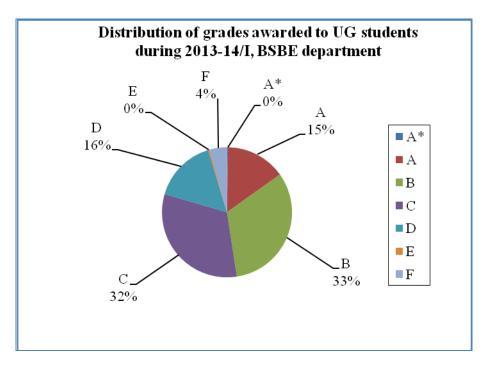
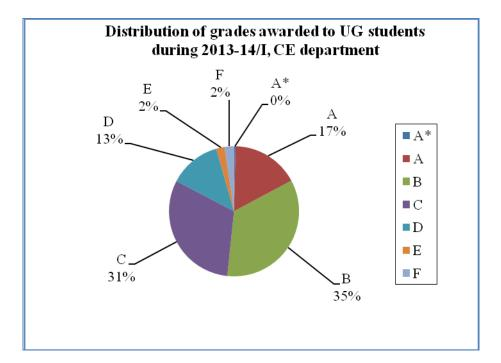


Figure 8

Data for course numbers: BSE211A, BSE212 / BSE311A, BSE292, BSE312A, BSE491, BSE492, BSE615 / BSE615A, BSE629 / BSE629A, BSE630, BSE632, BSE640, ESO206A / ESO219, LIF101A



Data for course numbers: CE211A / CE361, CE242 / CE321A, CE311 / CE361A, CE321 / CE371A, CE331 / CE351A, CE331A, CE432, CE451, CE601, CE616, CE620, CE621N, CE623, CE631N, CE639, CE640, CE642, CE649, CE671N, CE677N, CE689N, EEM602, EEM603, EEM606, EEM613 / EEM613A, ESO202A / ESO204, ESO208A / ESO218

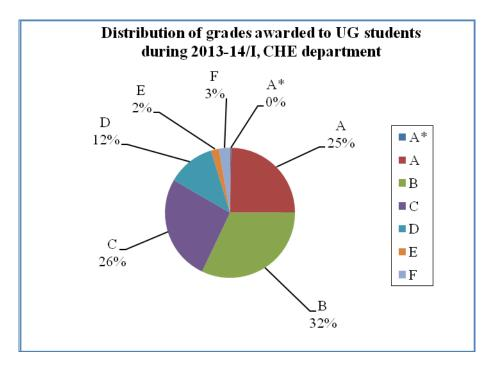
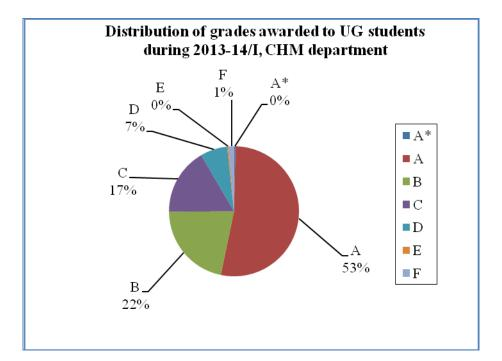


Figure 10

Data for course numbers: CHE251A, CHE312 / CHE312A, CHE313 / CHE313A, CHE352A, CHE453, CHE492, CHE494, CHE495, CHE611, CHE618, CHE621, CHE631, CHE633, CHE641, CHE661, CHE679, CHE684 / CHE684A, ESO201A / ESO202



Data for course numbers: CHM101A / CHM101N, CHM102A, CHM203A / SE332, CHM303A / CHM401, CHM305A, CHM321A / CHM421, CHM345A / CHM441, CHM404, CHM423, CHM503, CHM521, CHM611, CHM616, CHM621, CHM636 / CHM636A, CHM646, CHM650, CHM651, CHM664, CHM685 / CHM685A, CHM698 / CHM698A

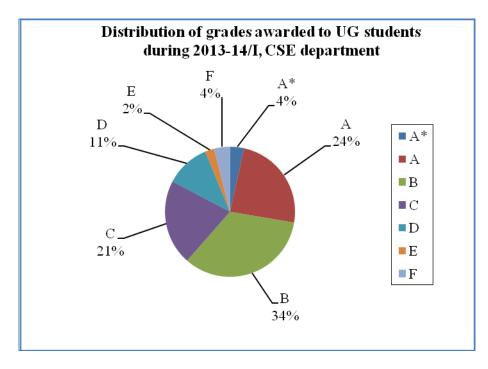
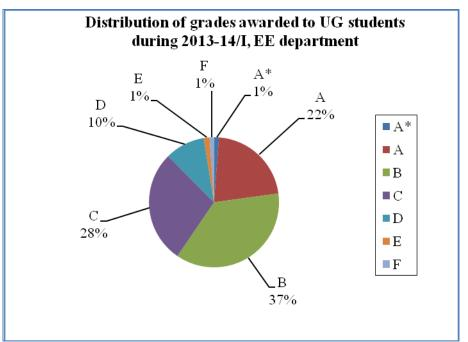


Figure 12

Data for course numbers: CS210 / CS210A, CS251A, CS330 / CS330A, CS340 / CS340A, CS350 / CS350A, CS355, CS425 / CS425A, CS433, CS455, CS632, CS641 / CS641A, CS648 / CS648A, CS671 / CS671A, CS687 / CS687A, CS688, CS698Q, CS698T, CS698W, CS698X, CS771 / CS771A, ESC101A / ESC101N, ESO207A / ESO211



Data for course numbers: EE200 / EE200A, EE320 / EE320A, EE330 / EE330A, EE370A, EE380 / EE380A, EE601, EE602, EE604, EE610, EE612, EE614, EE616 / EE616A, EE618, EE621, EE624, EE627, EE630, EE634, EE650, EE654, EE658, EE664, EE673, EE680, EE698C, , E698D, EE698J, EE698K, ESC201A, ESO203A / ESO210

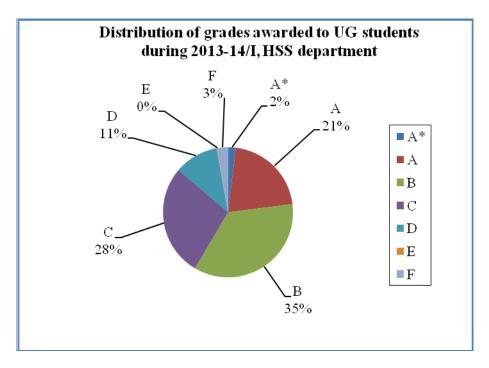
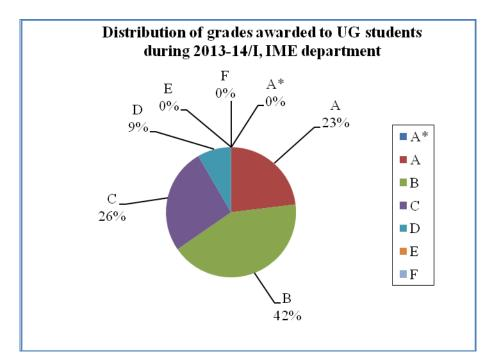


Figure 14

Data for course numbers: ART105 / ART105A, ART106A, ART411 / ART411A, ECO101A, ECO201 / ECO201A, ECO341A, ECO405, ECO413 / ECO525A, ECO422, ECO434, ECO535, ECO738 / ECO738A, ECO402, ECO502 / ECO502A, ECO732, ENG112C, ENG122A, ENG434 / ENG434A, ENG440 / ENG440A, ENG754, PHI141 / PHI141A, PHI141B, PHI451 / PHI451A, PHI455 / PHI455A, PHI782, PSY151A, PSY152A, PSY451 / PSY451A, PSY458 / PSY458A, PSY468 / PSY468A, PSY783, SOC171 / SOC171B, SOC171A, SOC486 / SOC486A



Data for course numbers: IME602, IME605, IME636, IME692, MBA601 / MBA601A, MBA606 / MBA606A, MBA611 / MBA611A, MBA617 / MBA617A, MBA622 / MBA622A, MBA631 / MBA631A, MBA641A, MBA646, MBA654 / MBA654A, MBA664 / MBA664A, MBA675

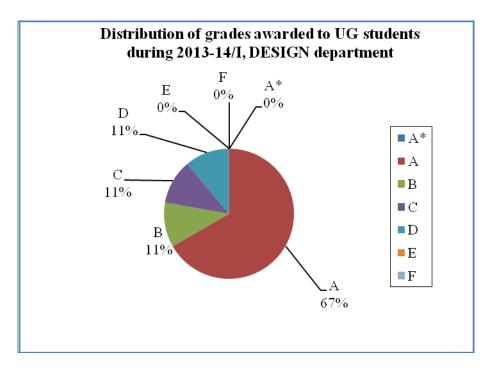
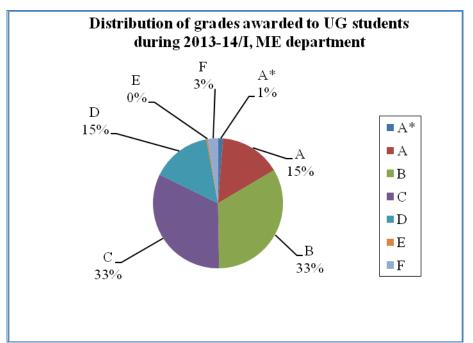


Figure 16

Data for course numbers: DES601, DES621 / DES621A, DES633, DES681



Data for course numbers: ESO209A, ME251A, ME301 / ME301A, ME321 / ME321A, ME352 / ME352A, ME361A, ME401, ME451 / ME452, ME453, ME471N, ME623 / ME623A, ME630 / ME630A, ME631, ME641, ME661, ME662 / ME662A, ME667 / ME667A, ME681, ME685 / ME685A, ME690, ME727, ME757, ME761 / ME761A, ME763 / ME763A, ME766, ME781, ME851 / ME851A, NT611 / NT611A, SE381, TA101A / TA101N, TA202A, NT602

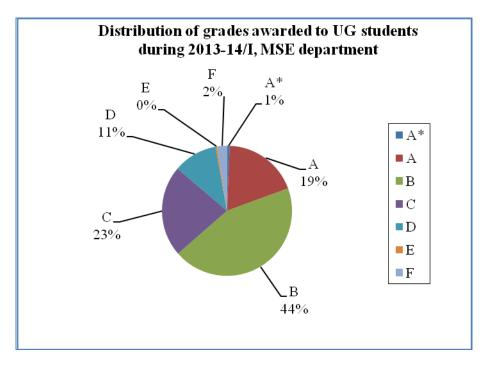
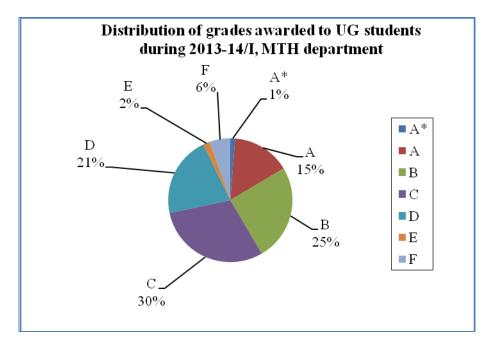


Figure 18

Data for course numbers: ESO205A / ESO214, MSE201A, MSE301A, MSE302A / MSE310, MSE303A, MSE311A, MSE313A, MSE340, MSE410, MSE415, MSE470, MSE631 / MSE631A, MSE634, MSE642, MSE664, MSE682, MSE694, TA201A / TA201N



Data for course numbers: MSO202 / MSO202A, MSO203 / MSO203B, MTH101A / MTH101N, MTH102A, MTH201, MTH204 / MTH204A, MTH301 / MTH301A, MTH305A, MTH311 / MTH311A, MTH403 / MTH403A, MTH405, MTH409, MTH415, MTH417 / MTH417A, MTH421 / MTH421A, MTH423, MTH425, MTH428 / MTH428A, MTH512 / MTH512A, MTH513, MTH515, MTH517 / MTH517A, MTH598, MTH599, MTH612, MTH624 / MTH624A, MTH649, MTH686, MTH691, MTH692, MTH701, MTH706 / MTH706A

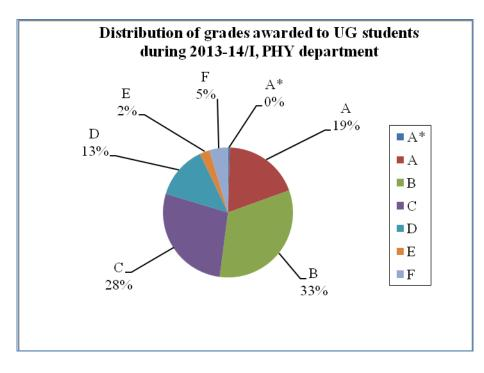
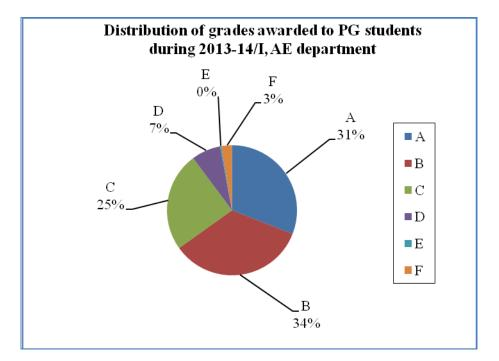


Figure 20

Data for course numbers: PHY101A / PHY101N, PHY102A / PHY102N, PHY103A /PHY103N, PHY224A, PHY301 / PHY301A / SE308, PHY303 / SE309, PHY315A, PHY401 / PHY401A / SE314, PHY407 / PHY659 / SE315, PHY421 / PHY421A, PHY431 / PHY431A, PHY441, PHY461, PHY462, PHY501, PHY543, PHY552, PHY563, PHY565, PHY566, PHY568, PHY599, PHY615, PHY632, PHY679, PHY681, PHY682, PHY690F, PHY690G, LT631



Data for course numbers: AE232, AE601, AE602, AE603, AE605, AE610, AE618, AE647, AE652, AE670, AE672, AE673, AE684, AE686, AE688, AE753

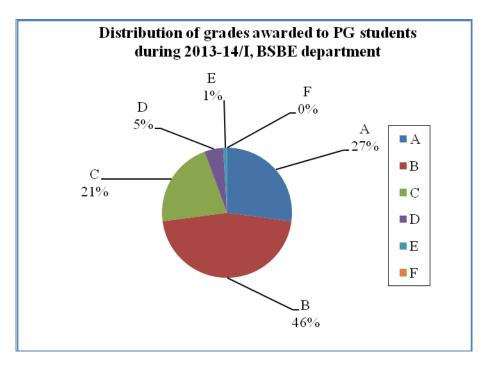
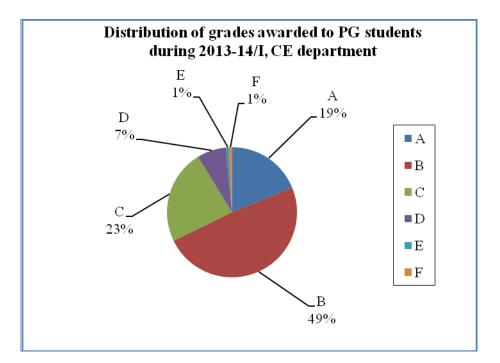


Figure 22

Data for course numbers BSE613, BSE615, BSE621, BSE629, BSE630, BSE632, BSE640



Data for course numbers: CE451, CE601, CE602, CE610, CE611N, CE616, CE620, CE621N, CE623, CE631N, CE638, CE639, CE640, CE642, CE649, CE671N, CE677N, CE683, CE689N, EEM602, EEM603, EEM606, EEM613

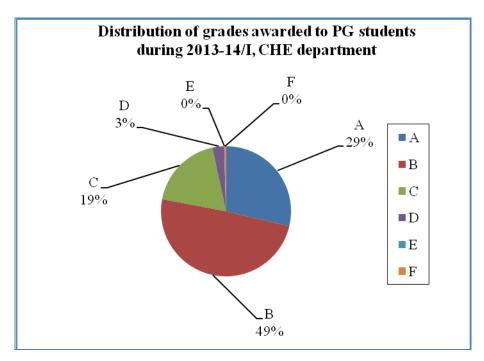
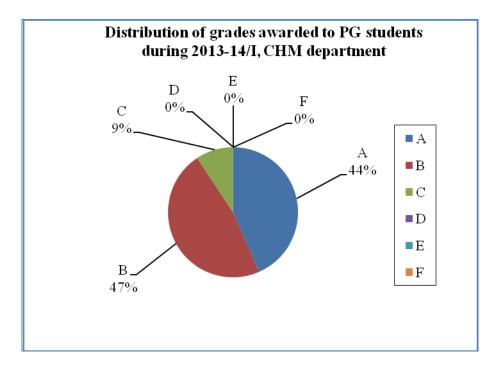


Figure 24

Data for course numbers: CHE601, CHE611, CHE618, CHE621, CHE631, CHE633, CHE641, CHE661, CHE678, CHE679



Data is for course numbers: CHM600, CHM609, CHM611, CHM616, CHM621, CHM629, CHM636, CHM646, CHM648, CHM649, CHM650, CHM651, CHM664, CHM685, CHM698

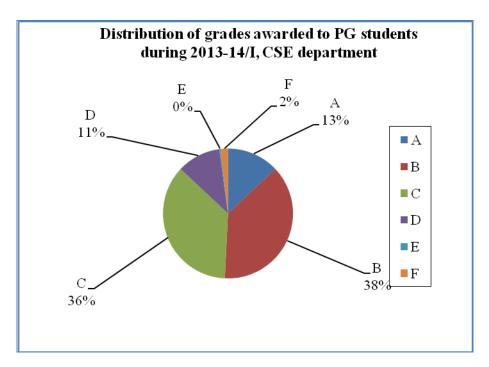
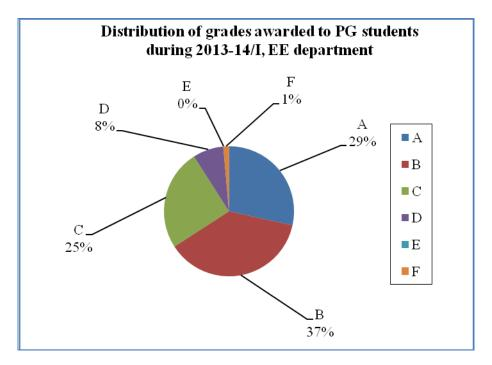


Figure 26

Data for course numbers: CS455, CS601, CS602, CS632, CS641, CS648, CS671, CS687, CS688, CS698Q, CS698T, CS698W, CS698X, CS771



Data for course numbers: EE601, E602, EE604, EE605, EE610, EE612, EE614, EE616, EE618, EE621, EE624, EE627, EE630, EE634, EE641, EE645, EE646, EE647, EE650, EE654, EE658, EE660, EE664, EE673, EE680, EE698C, EE698D, EE698J, EE698K

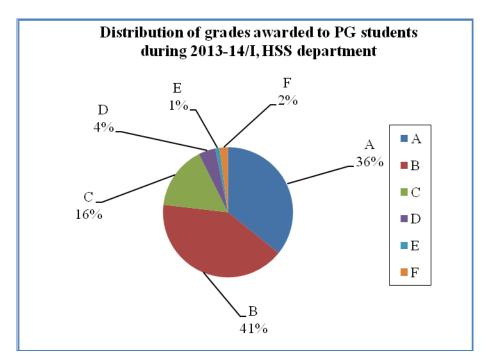
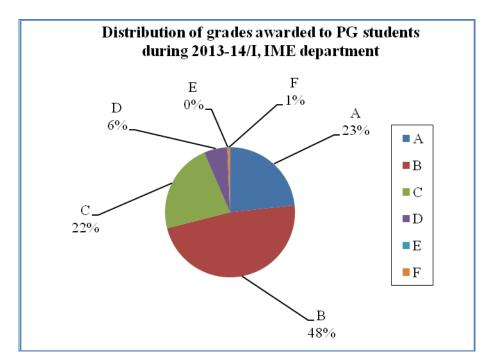


Figure 28

Data for course numbers: ECO502, ECO732, ECO755, ECO738, ECO751, ENG434, ENG703, ENG712, ENG716, ENG719, ENG733, ENG749, ENG754, PHI752, PHI757, PHI768, PHI782, PSY468, PSY774, PSY775, PSY783, PSY798, SOC745, SOC746, SOC750



Data for course numbers: IME602, IME603, IME605, IME636, IME692, MBA601, MBA606, MBA611, MBA617, MBA622, MBA623, MBA631, MBA637, MBA641, MBA646, MBA651, MBA654, MBA664, MBA675, MBA676, MBA679

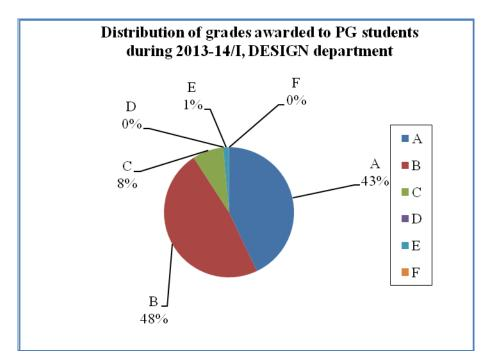
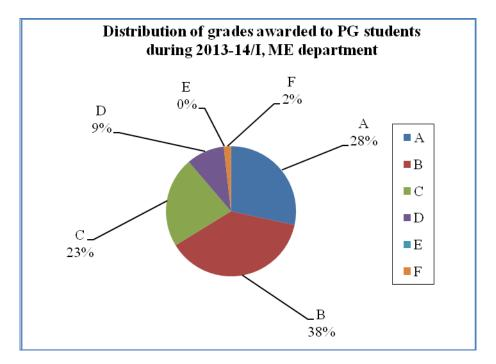


Figure 30

Data for course numbers: DES601, DES602, DES621, DES633, DES635, DES681



Data for course numbers: ME453, ME621, ME623, ME625, ME630, ME631, ME641, ME661, ME662, ME667, ME681, ME685, ME690, ME727, ME757, ME761, ME763, ME766, ME781, ME851, NT611, NT602, NT652

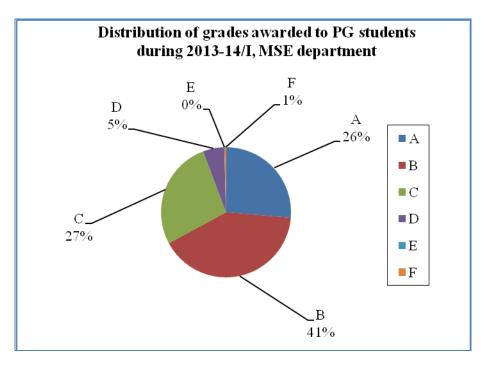
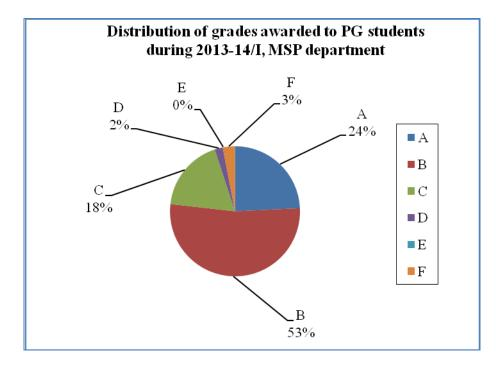


Figure 32

Data for course numbers: MSE615, MSE626N, MSE631, MSE634, MSE642, MSE659, MSE664, MSE682, MSE693N, MSE694



Data for course numbers: MS601, MS603, MS604

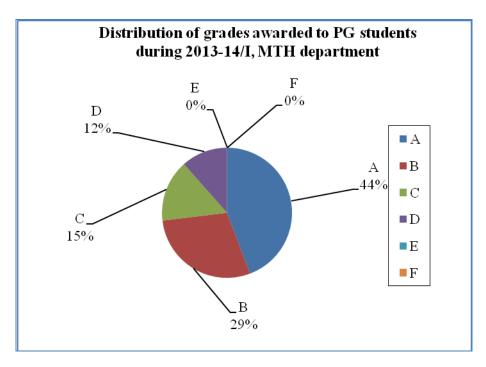
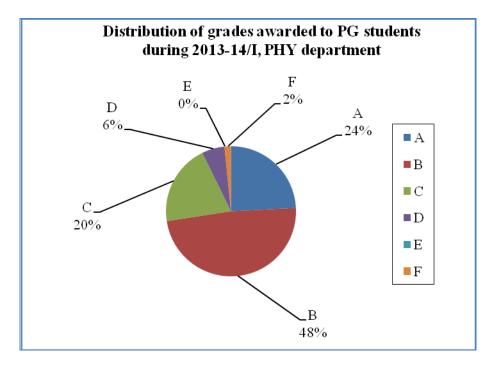


Figure 34

Data for course numbers: MTH612, MTH624, MTH649, MTH683, MTH686, MTH691, MTH692, MTH701, MTH705, MTH706, MTH753, MTH754



Data for course numbers: PHY601, PHY603, PHY615, PHY632, PHY647, PHY659, PHY679, PHY681, PHY682, PHY690F, PHY690G, PHY697A, LT601, LT631

Annexure – 1

Average grade awarded to students across the Institute in 2013-14/I

Category of Students	% of Stu	Students with different grades						Average Grade
	A*	А	В	С	D	Е	F	(out of 10.0)
All UG students (including core courses)	1	21	33	27	13	1	3	7.0
UG students, in Core courses only	2	18	31	28	15	2	4	6.8
All PG Students	0	26	43	23	6	0	1	7.7